

NATIONAL SURVEY OF TIMOR-LESTE

February - March 2023



A PROJECT OF THE INTERNATIONAL REPUBLICAN INSTITUTE

Detailed Methodology

- The survey was conducted on behalf of the International Republican Institute's <u>Center for</u> <u>Insights in Survey Research</u> by INSIGHT LTD.
- Data was collected between February 21 and March 16, 2023, through CAPI administered faceto-face interviews in respondents' homes.
- The sample consisted of n=1,500 residents of Timor-Leste aged 17 and older. Government workers, political party employees, police and enlisted military personnel were excluded.
- A multi-stage probability sampling method was used to design a nationally representative sample of Timor-Leste as per the 2015 population census. The sample was stratified by district and by urban/rural residency using a Probability Proportionate to Size (PPS) approach, followed by random selection of primary sampling units (PSUs) within each stratum. Sucos served as PSUs within each stratum. Aldeias were selected within each selected Suco. Aldeias served as sampling points.
- Households were selected by random walk, and respondents were selected by Kish grid while observing a gender quota.
- The achieved sample was weighted for age, gender, municipality, and educational attainment as per the 2015 census of Timor-Leste. The samples for polls conducted prior 2018 are not weighted.
- The margin of error for the mid-range full sample does not exceed ± 2.5 points at the 95% level of confidence.
- Charts and graphs may not add up to 100 percent due to rounding.

Disaggregate	Category	Base		
Ago Brackets	17-35	n = 832		
Age Brackets	36-55	n = 668		
Gender	Men	n = 752		
	Women	n = 748		
Urbanicity	Urban	n = 503		
	Rural	n = 997		
Cited bases are weighted. Margin of error will vary with sample size n.				

Poll	Fieldwork Dates	Total Sample Size
National Survey of Timor-Leste Public Opinion	November 4 - November 24, 2016	n = 1,200
National Public Opinion Survey of Timor-Leste	April 17 - May 14, 2017	n = 1,200
National Public Opinion Survey of Timor-Leste	October 23 - October 30, 2018 November 5 - November 12, 2018	n = 1,500

About the Center for Insights In Survey Research (CISR)



Research and qualitative and quantitative public opinion data is a cornerstone of IRI's approach to programming. Our data ensures citizens' needs are at the center of the political debate and guide our projects' goals. To date, IRI has conducted more than 1,000 polls in over 100 countries, surveying more than 1.5 million people and measuring community attitudes on a wide range of issues.

IRI's research approach integrates CISR's methodological polling best practices protocol and field partner in-depth knowledge of the local research environment. This close collaboration begins at project design, with carefully calibrated sampling and instrument development, and continues throughout the entire fieldwork cycle to ensure the collection of reliable qualitative and quantitative data.

← For more of IRI's public opinion research, see <u>CISR's content</u>.

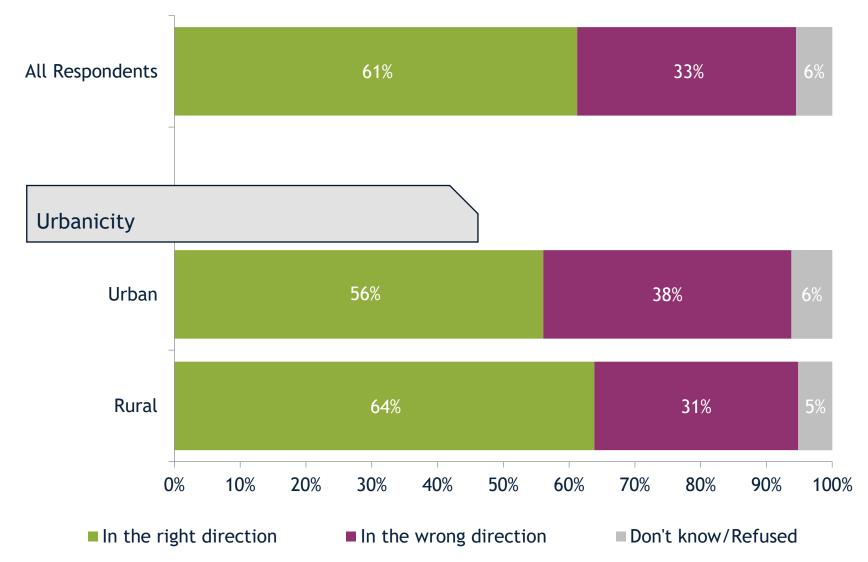
General Outlook



A PROJECT OF THE INTERNATIONAL REPUBLICAN INSTITUTE

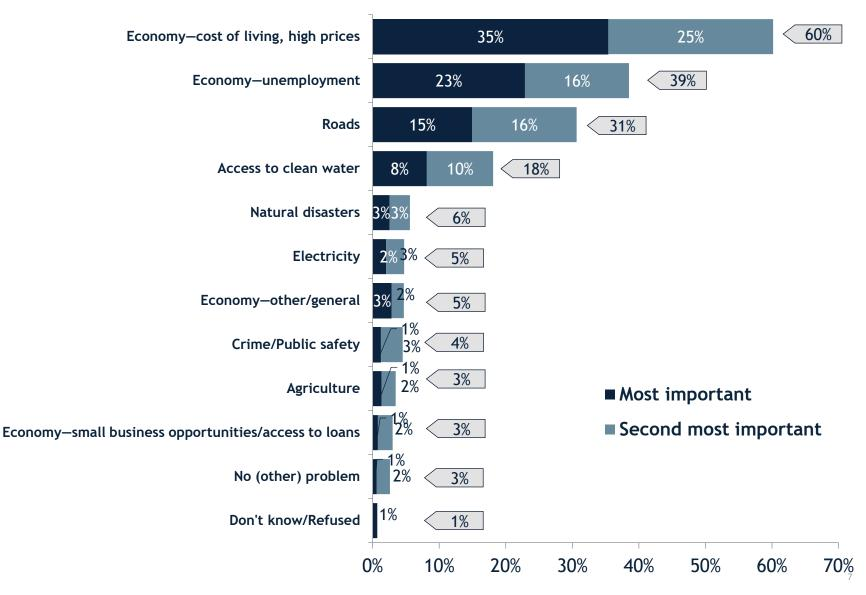


In general, would you say that our country is heading in the right direction or the wrong direction?

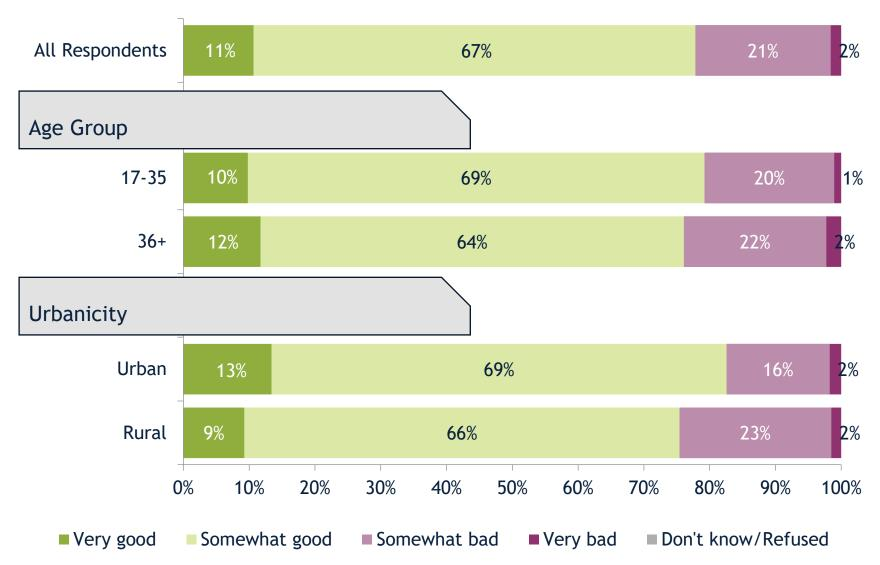


What is the most important problem facing our country today? And what is the second most important problem?

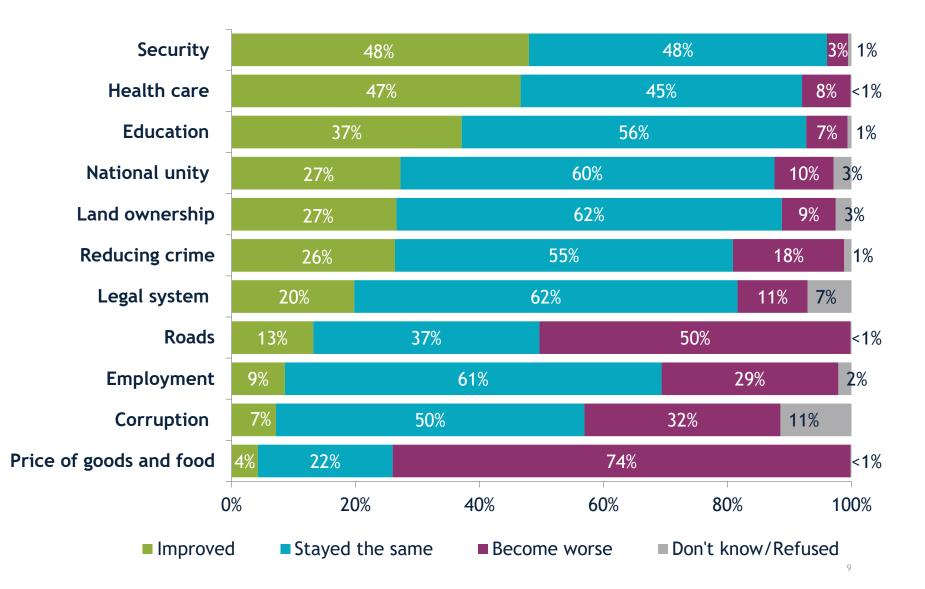
Spontaneous response, top ten responses displayed



How would you describe the current economic situation of your household?



Now, I'm going to read you a list of issues, and for each one, please tell me whether you feel that the situation has improved, stayed the same, or become worse in the last year?



Elections

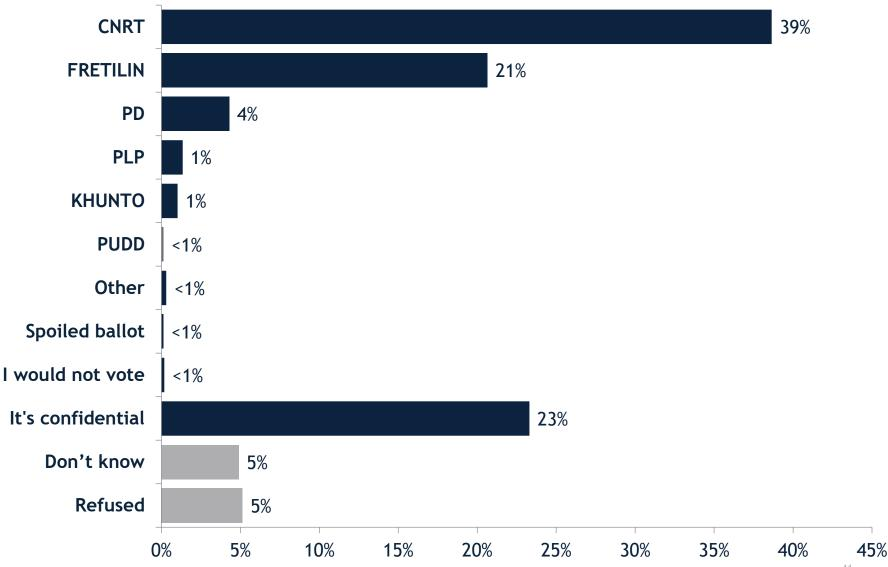


A PROJECT OF THE INTERNATIONAL REPUBLICAN INSTITUTE



If elections were held this coming Saturday, for which party, if any, would you vote?

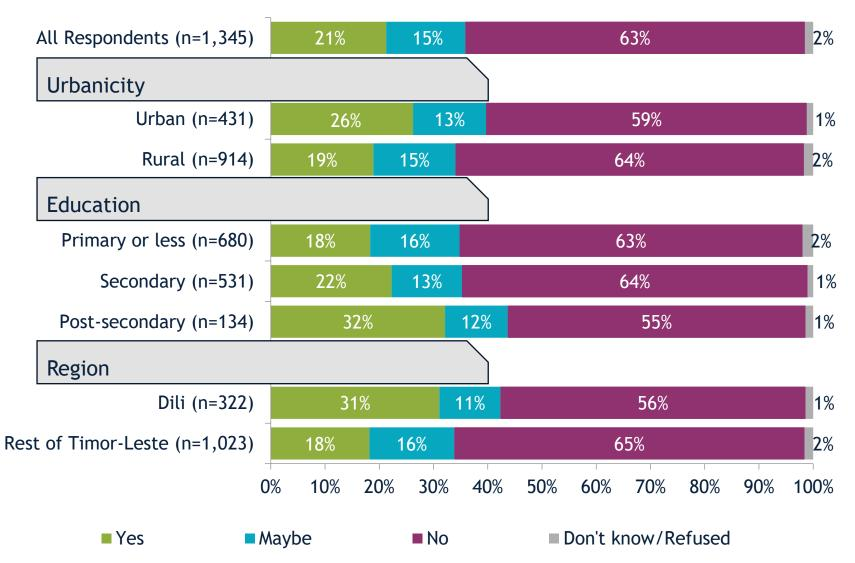
Spontaneous response



11

Would you consider voting for other political parties in future elections?

Among those who would vote for a party in upcoming elections



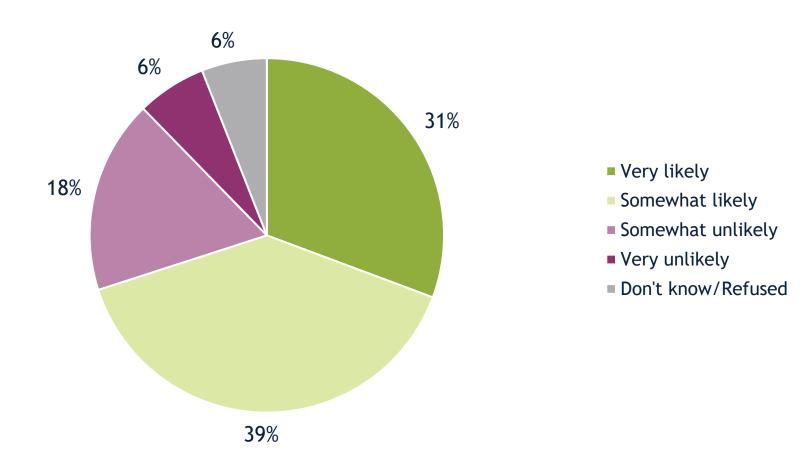




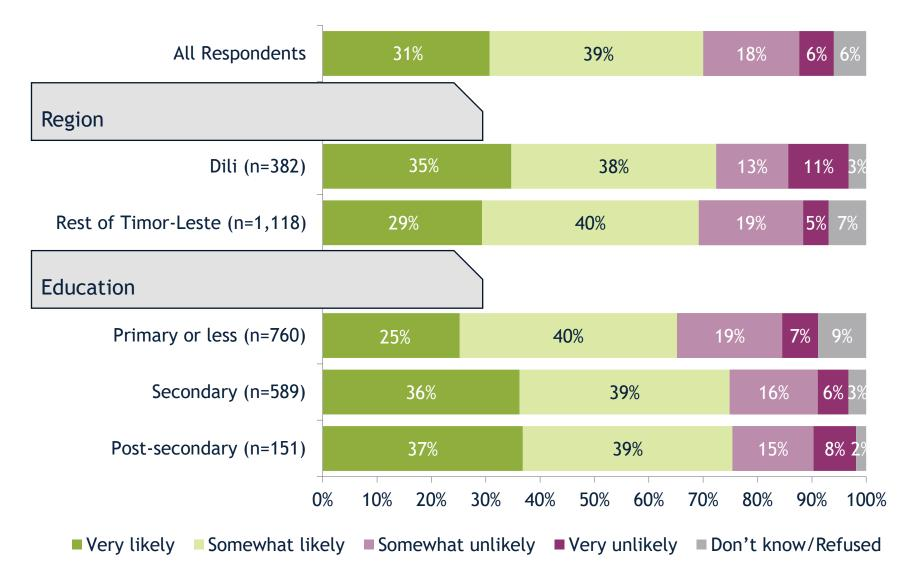
A PROJECT OF THE INTERNATIONAL REPUBLICAN INSTITUTE



How likely or unlikely are ordinary people able to influence decisions made in our country?

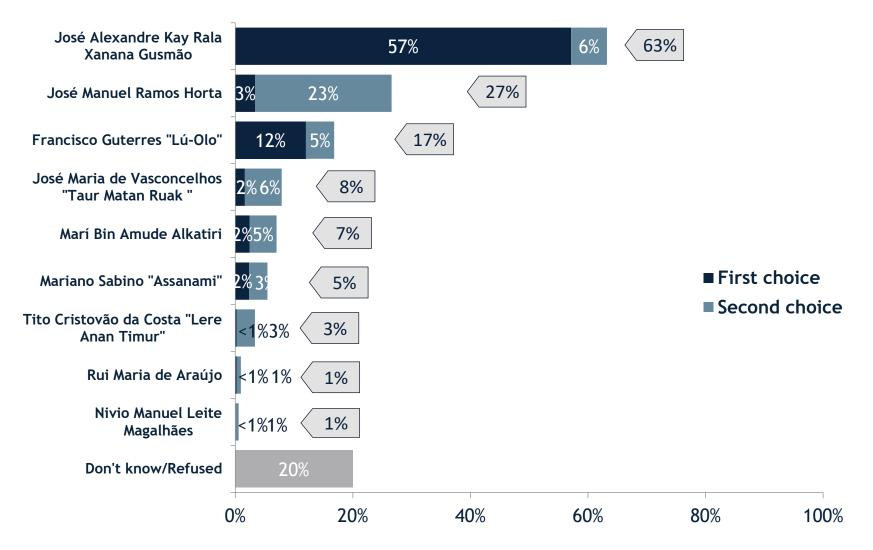


How likely or unlikely are ordinary people able to influence decisions made in our country?



In your opinion, who are the top two best political or government leaders in Timor-Leste?

(Spontaneous response, up to two responses accepted)



I will read you a list of names. For each, please tell me if you have a strongly favorable, somewhat favorable, somewhat unfavorable or strongly unfavorable opinion of this individual.

Xanana Gusmão	83%					1	<mark>5% 1%</mark> <1%	
Lere Anan Timur	-	60%			36	%	<mark>2%<1</mark> %2%	
Taur Matan Ruak	-	53%			42%		<mark>5%</mark> <1% 1%	
Mariano Sabino "Assanami"		50%	/ D		44%		<mark>% <1%3</mark> %	
Francisco Guterres "Lú-Olo"	-	49%		43%			7%1 <mark>%</mark> 1%	
Rui Maria de Araújo	-	40%		49 %		6% 5%		
Mari Alkatiri		45%		43%		9% 2 <mark>%</mark> 10%		
Nivio Magalhaes	31	%		50 %		9 % ´	1 <mark>% 9</mark> %	
Fidelis Manuel Leite Magalhães	25%	25% 53%		12% 1 <mark>% 9%</mark>				
António da Conceição "Kalohan"	22%		54	%		12% 1 <mark>%</mark>	12%	
Dionísio da Costa Babo Soares	21% 52%		14% 1 <mark>% 11%</mark>					
Arão Noé de Jesus da Costa Amaral	21%		52%	/ 0	1	4% 1 <mark>%</mark>	11%	
Milena Pires	27%	,)	4	6%	12	.% <mark>1</mark> %	15%	
Hermenegildo Agustuto Cabral Pereira "Agio"	17%	17% 49%			14%	1 <mark>% 1</mark>	9%	
Maria Angelina Sarmento	19%	19% 46%		13% 2	2 <mark>% 1</mark>	9%		
Fernanda Borges	18%	18% 47%		16%	2% '	16%		
Somotxo Matar Mimiraka	22%	42%		16%	<mark>2%</mark> 1	8%		
José Dos Santos "Naimori"	13%	41%			32%	ç	5%	
Dulce Soares	16%		38%		38% 14% 2 <mark>%</mark>		30%	
Elvina Carvalho	14%		35%	13% 2 <mark>%</mark>		36%		
() %	20%	40%	60%	8	0%	100%	

Strongly favorableStrongly unfavorable

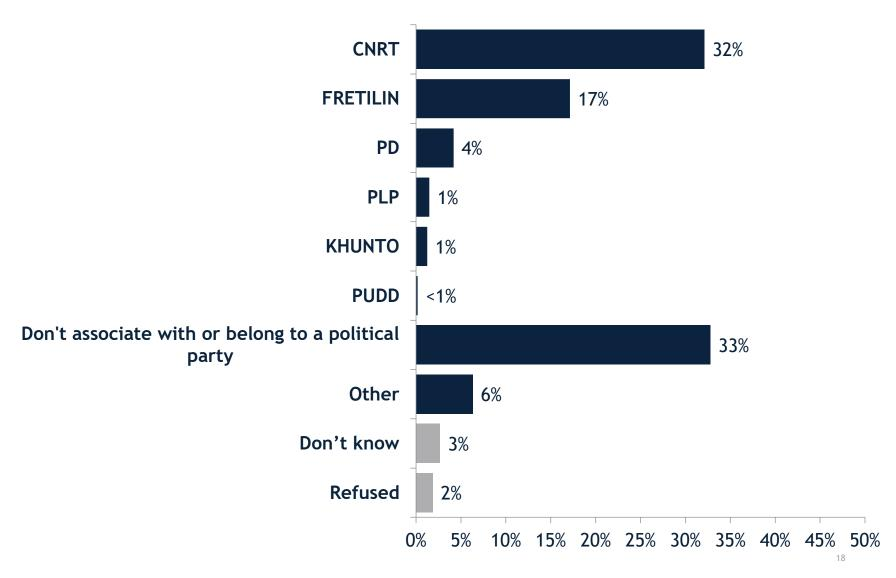
Somewhat favorable

Never heard of/Don't know/Refused

Somewhat unfavorable

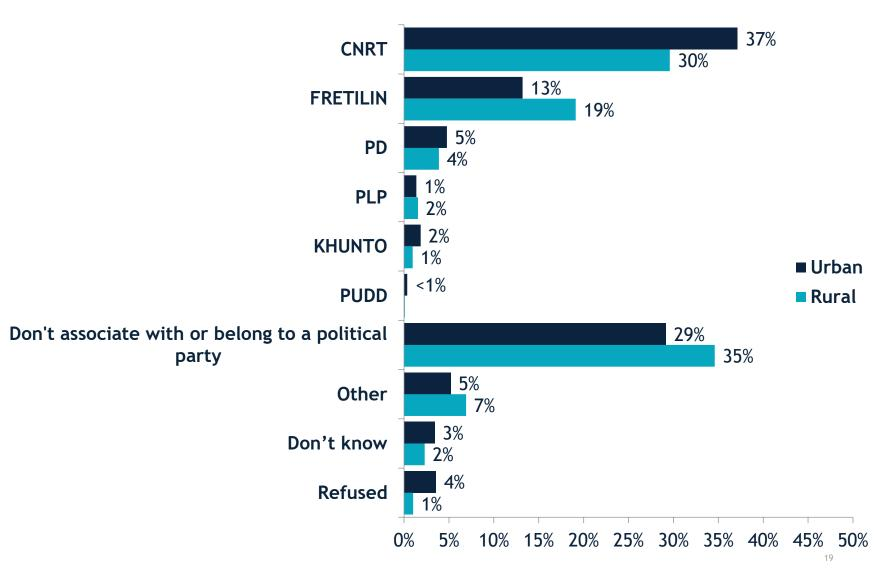
Which political party do you associate with or belong to, if any?

Spontaneous response



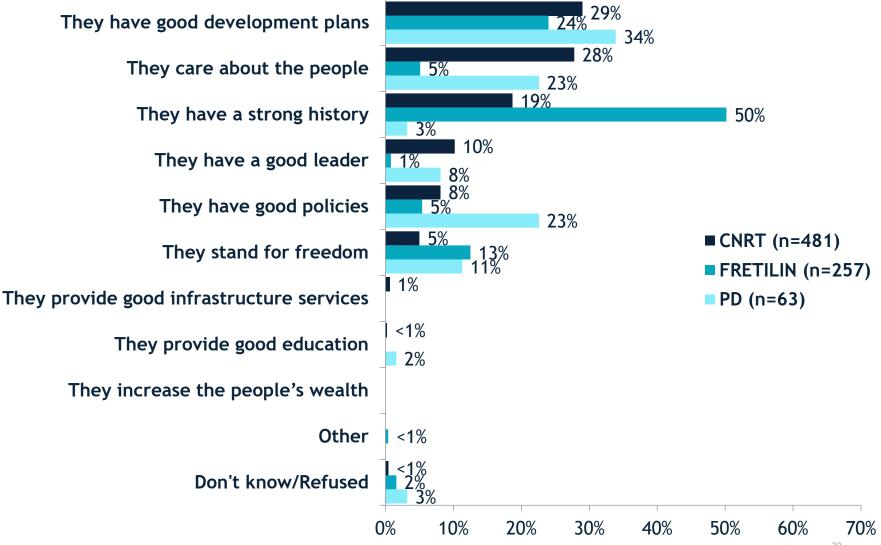
Which political party do you associate with or belong to, if any?

Spontaneous response



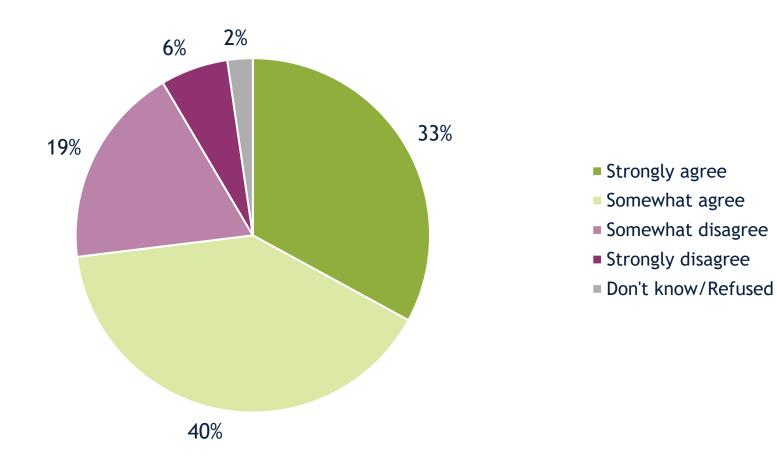
What is the main reason that you associate with or belong to this political party?

Among those who associate with a political party, disaggregates for top 3 parties displayed

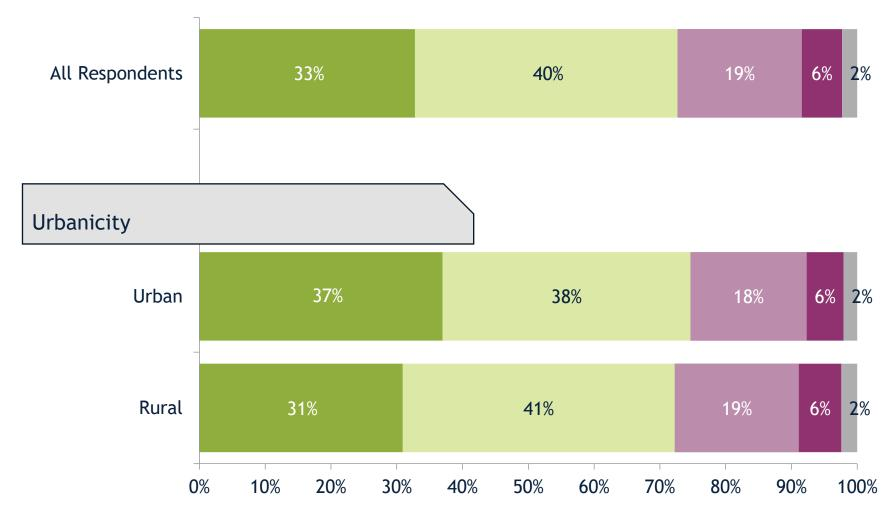


20

Do you agree or disagree that political parties are doing enough to address the needs of voters like you?

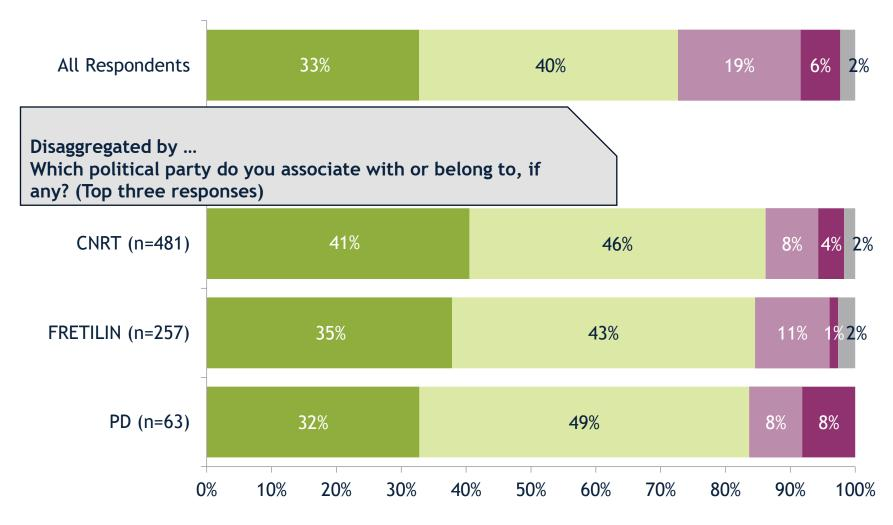


Do you agree or disagree that political parties are doing enough to address the needs of voters like you?



Strongly agree Somewhat agree Somewhat disagree Strongly disagree Don't know/Refused

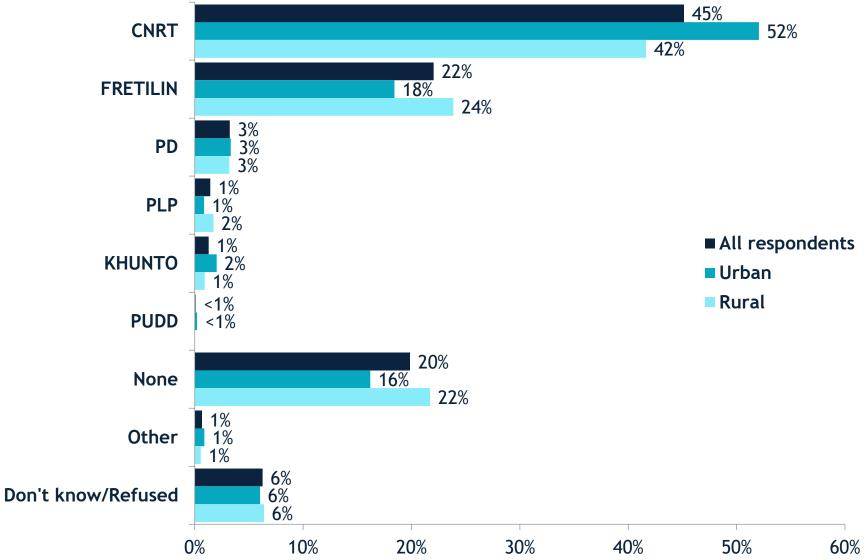
Do you agree or disagree that political parties are doing enough to address the needs of voters like you?



Strongly agree Somewhat agree Somewhat disagree Strongly disagree Don't know/Refused

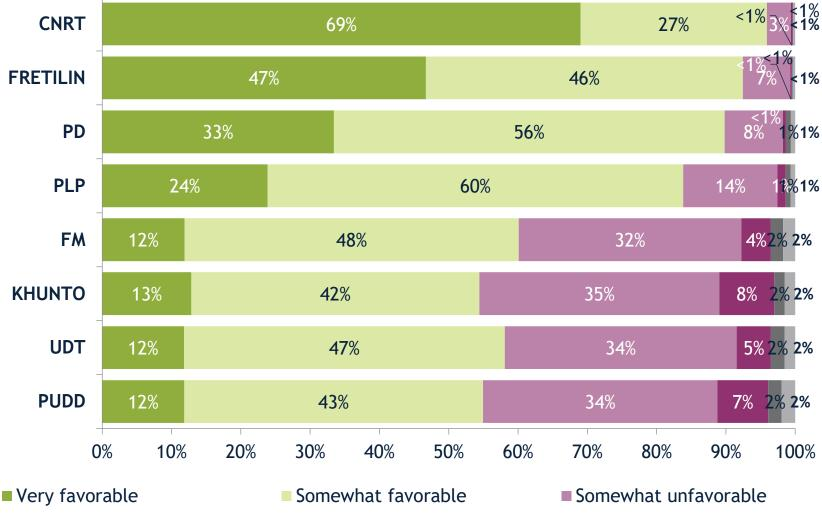
Which political party is most active in your neighborhood?

Spontaneous response



24

I will read you a list of party names. For each, please tell me if you have a very favorable, somewhat favorable, somewhat unfavorable or very unfavorable opinion of this party. If you have not heard of this party, please let me know.



Very unfavorable

Have not heard of this party

Don't know/Refused

For the following issues, is the national government doing a very good, somewhat good, somewhat bad or very bad job?

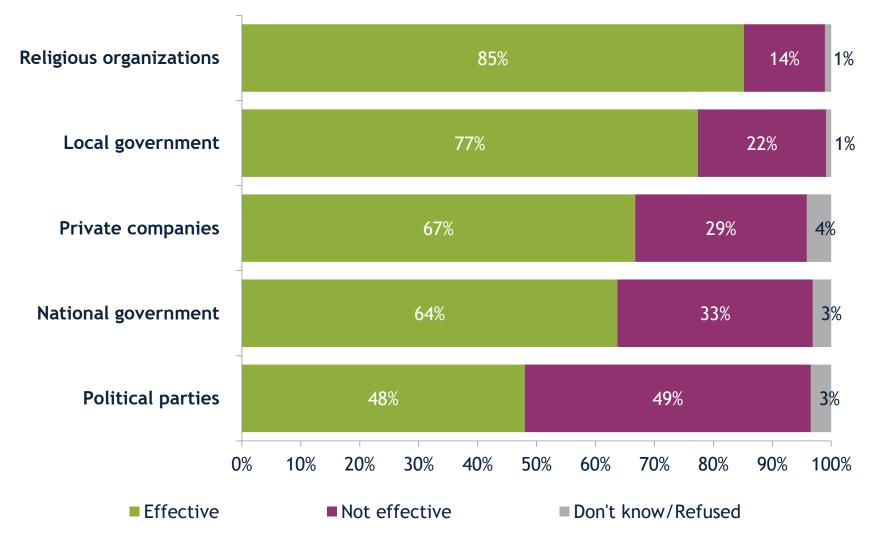
Providing education	43	9%	49 %	<1% 7%<1%
Providing personal security	37%		54%	<1% 9% 1%
Providing pensions	51%		39%	8%1% <mark>2</mark> %
Providing health care	45%		44%	<1% 11%1%
Creating jobs in private businesses	22%	47%	25	% 2%4%
Maintaining infrastructure like roads and public buildings	22%	42%	31%	3% <mark>2%</mark>
Fighting corruption	19%	39%	31%	2%9%
0	% 10% 20%	% 30% 40% 50	0% 60% 70% 80%	6 90% 100%
Very good Somewhat good Somewhat	at bad	Very bad	Don't know/Re	efused

For the following issues, is the national government doing a very good, somewhat good, somewhat bad or very bad job?

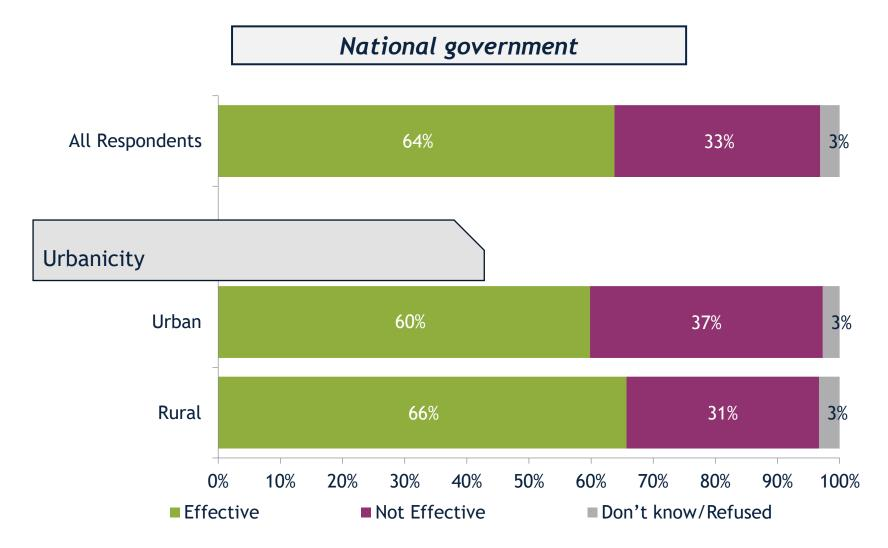
(Total for very good and somewhat good responses shown)

	Age Group		Ger	der	All
	17-35	36+	Men	Women	Respondents
Providing education	9 1%	95%	92%	93%	92 %
Providing personal security	90%	91%	90%	91%	91 %
Providing pensions	90%	89 %	88%	92 %	90%
Providing health care	87 %	92%	89 %	90%	89 %
Creating jobs in private businesses	69 %	70%	69 %	70%	69 %
Maintaining infrastructure like roads and public buildings	65%	63%	64%	65%	64%
Fighting corruption	56%	59%	59 %	56%	58%

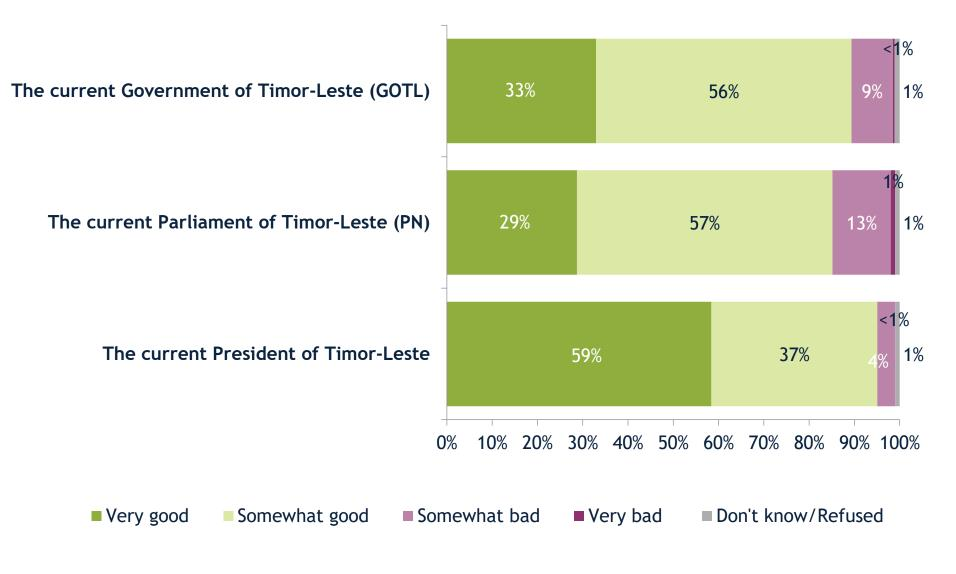
Do you consider each of the following organizations effective or not effective in addressing challenges our country and community may face?



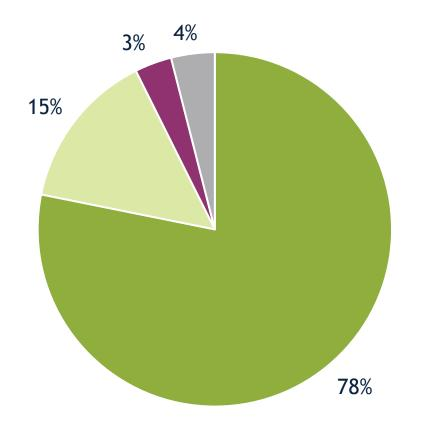
Do you consider each of the following organizations effective or not effective in addressing challenges our country and community may face?



How would you rate the performance of ...?



Do you believe that democracy is the best possible form of government for our country or not?



- Yes, it is the best possible form of government for our country
- No, there are other forms of government that could be equally good for our country
- No, there are other forms of government that are better than democracy
- Don't know/Refused

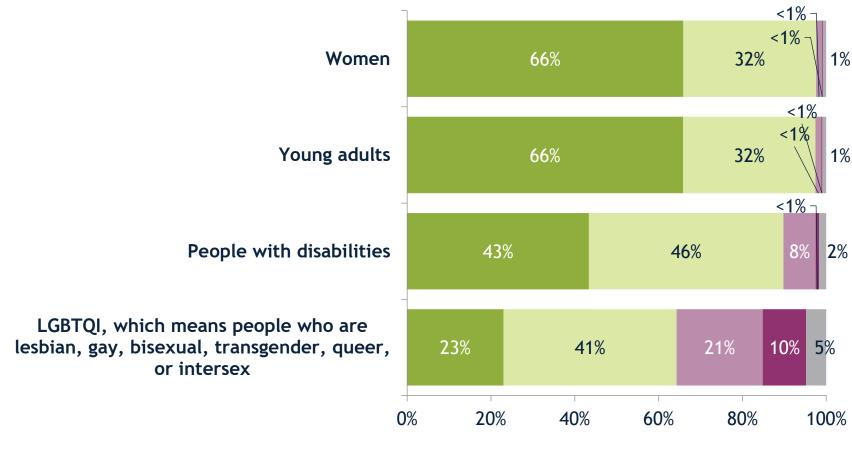
Inclusion



A PROJECT OF THE INTERNATIONAL REPUBLICAN INSTITUTE



How important or unimportant is it that [...] are included in political decision making?



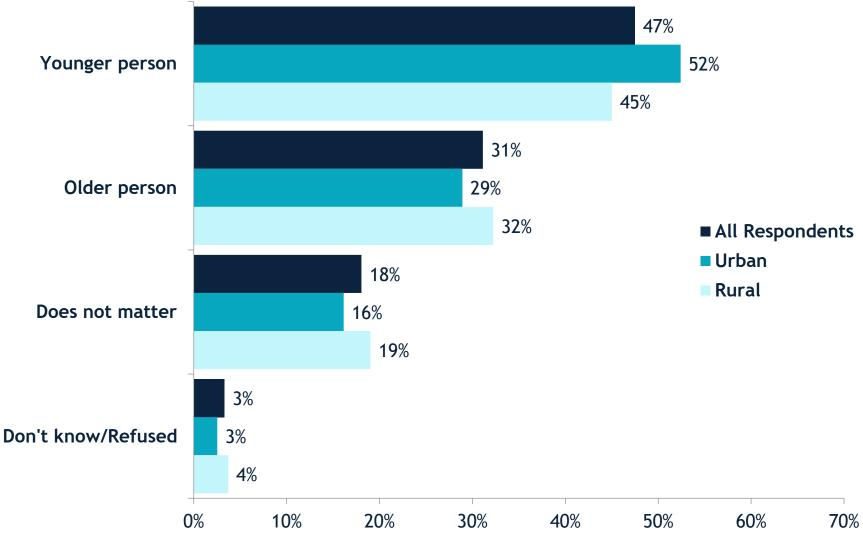
Very important

Somewhat importantDon't know/Refused

Somewhat unimportant

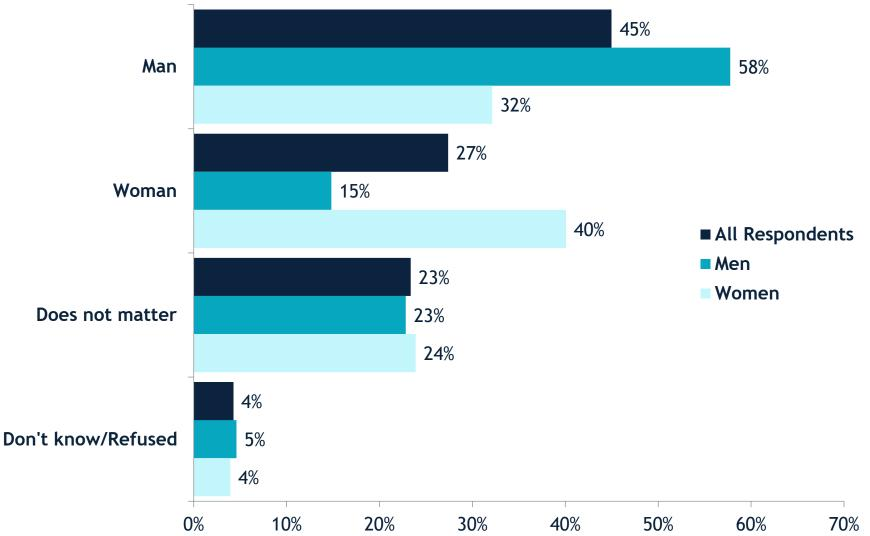
Very unimportant

If there are two candidates running for office and they have the same qualifications aside from the fact that one is a younger person and one is an older person, which candidate are you more likely to support?



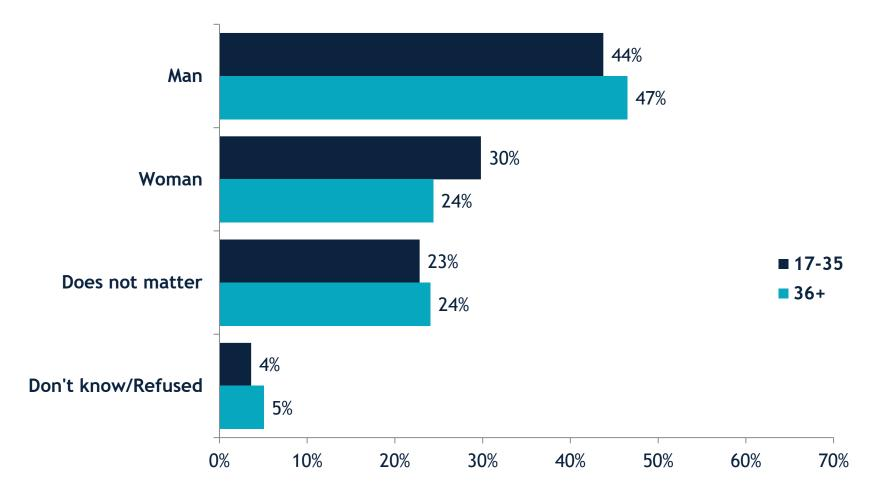
³⁴

If there are two candidates running for office and they have the same qualifications aside from the fact that one is a man and one is a woman, which candidate are you more likely to support?

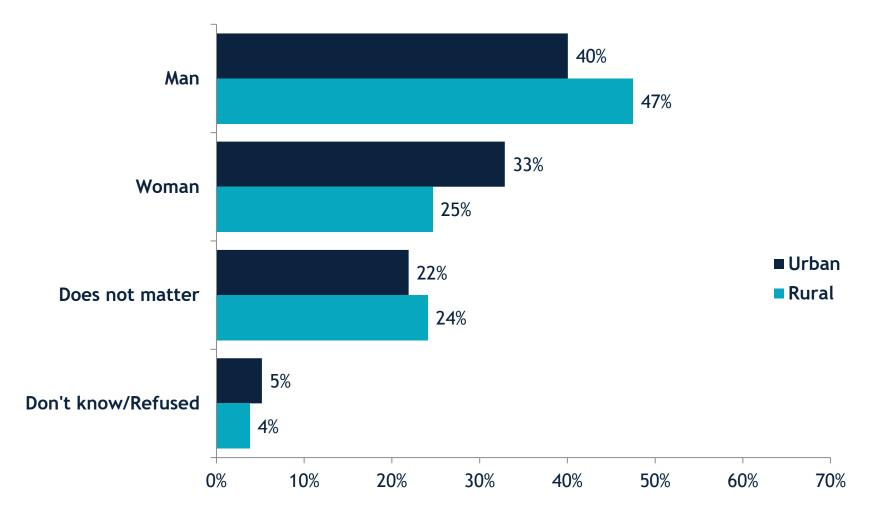


35

If there are two candidates running for office and they have the same qualifications aside from the fact that one is a man and one is a woman, which candidate are you more likely to support?

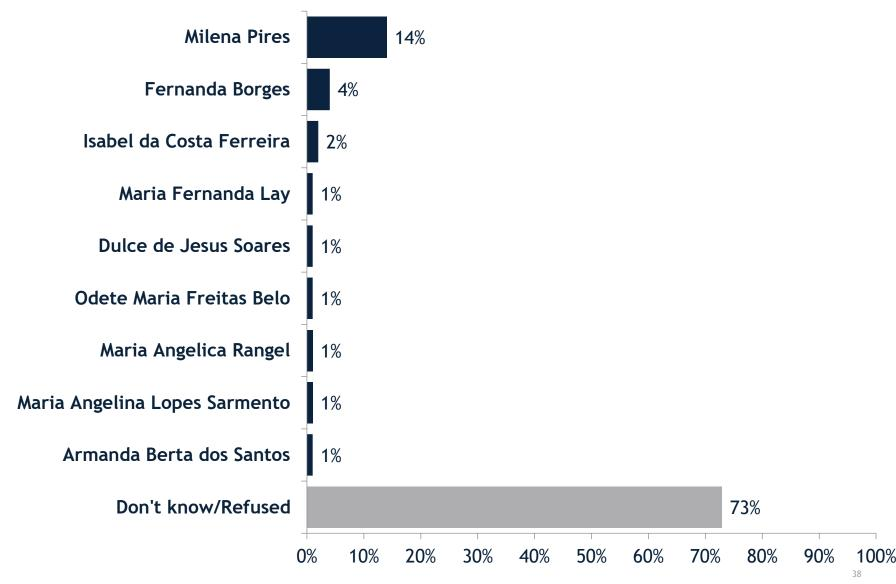


If there are two candidates running for office and they have the same qualifications aside from the fact that one is a man and one is a woman, which candidate are you more likely to support?



Which woman political leader, if any, do you view most favorably?

Spontaneous response

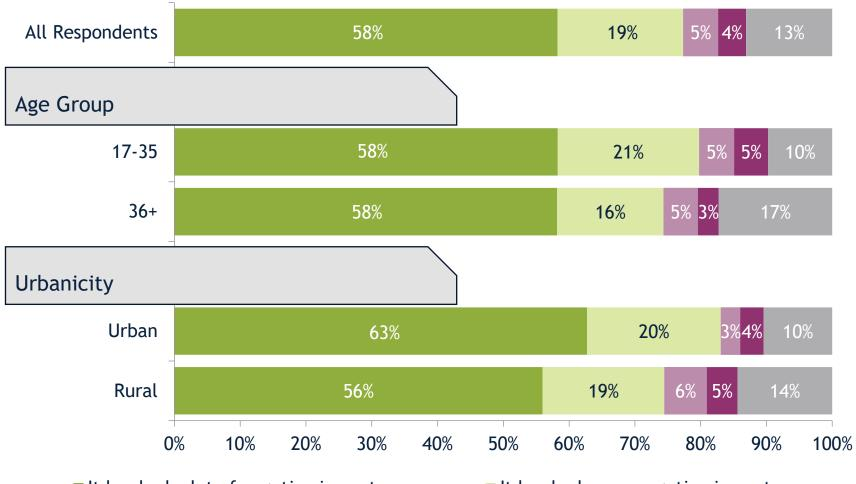








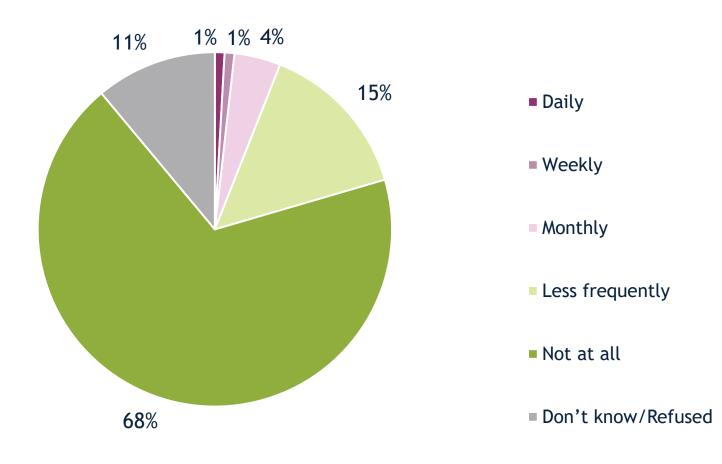
Now I would like to discuss corruption with you. When I say corruption, I mean having to do a favor, give a gift or pay a bribe because someone misuses their position for personal gains. To what extent, if any, has corruption had a negative impact on you?



- It has had a lot of negative impactIt has had little negative impact
- Don't know /Refused

It has had some negative impactIt has not had any negative impact

In the past 12 months, how often, if at all, have you had to do a favor, give a gift or pay a bribe?



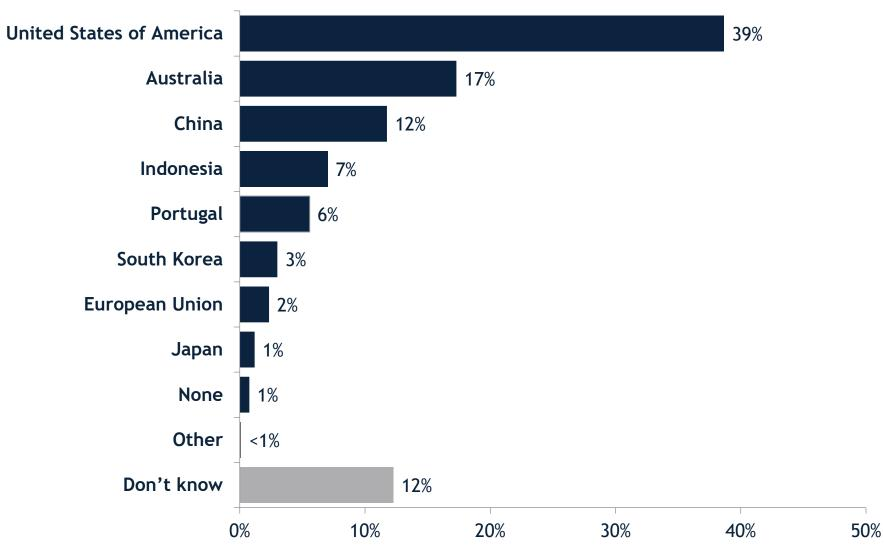
International Relations



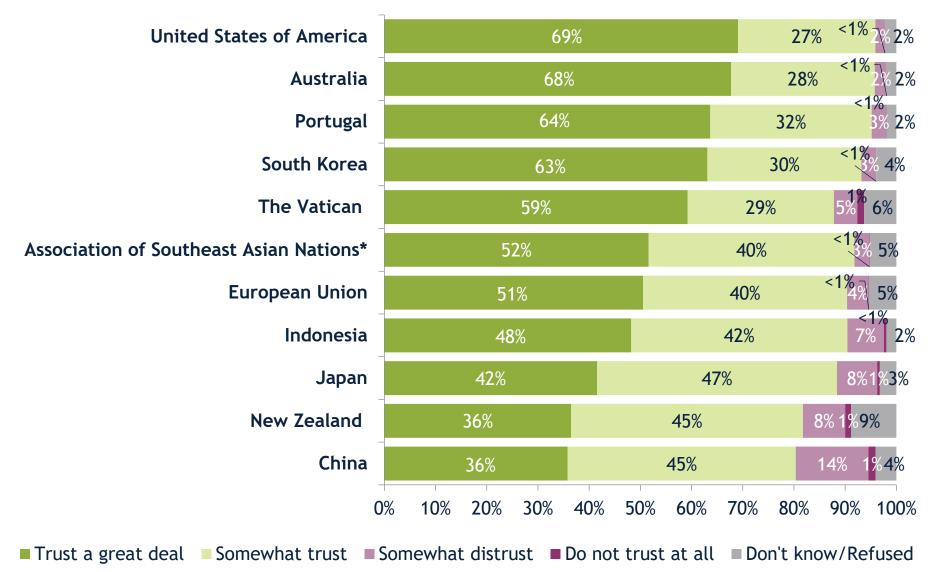


Which country has the biggest influence in our country?

Spontaneous response

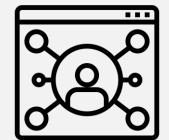


Please tell me your level of trust in each of the following countries and entities.

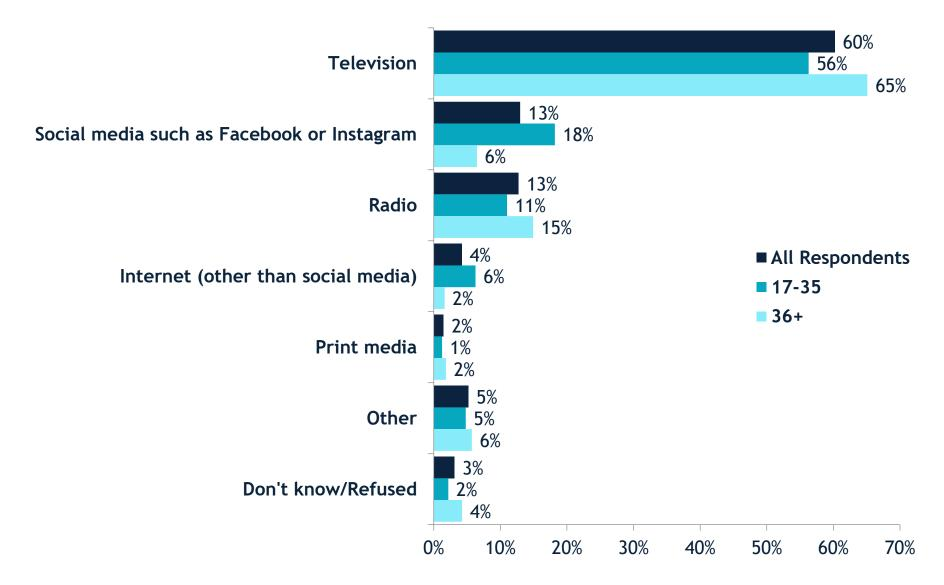


Sources of Political News and Information

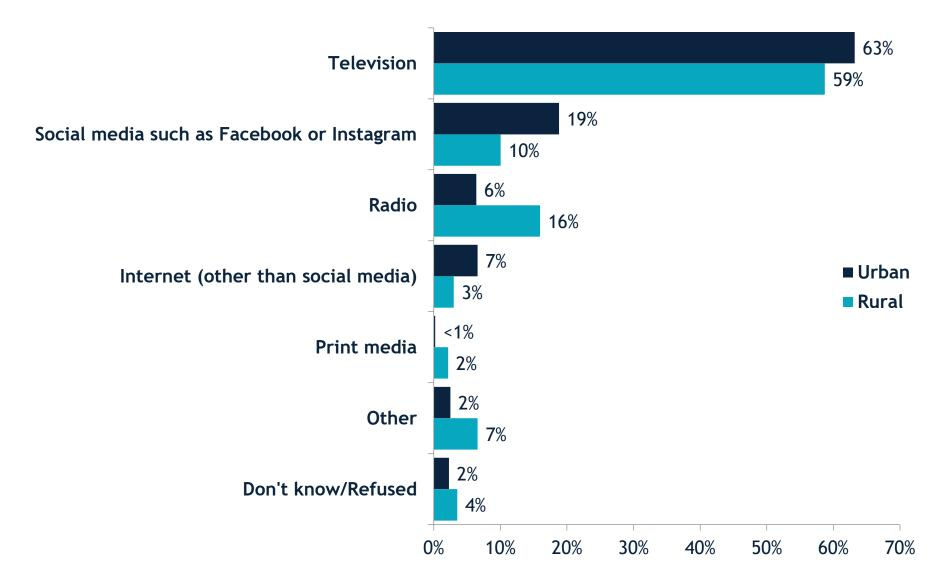




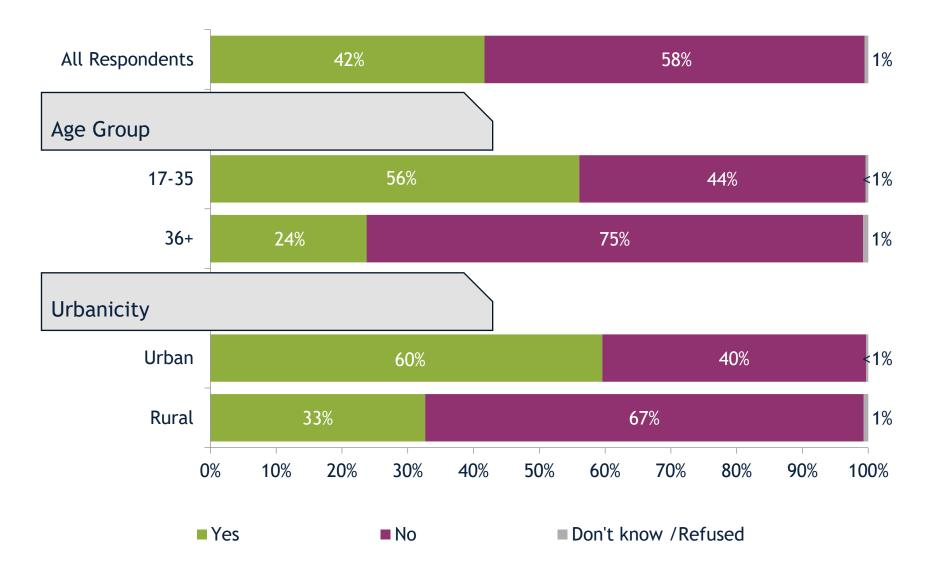
Which media platform do you use most frequently to gain political news and information?



Which media platform do you use most frequently to gain political news and information?

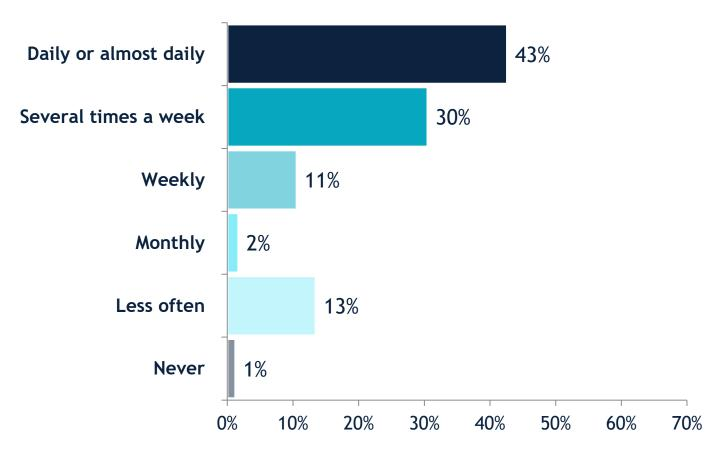


Do you own or have access to a smart phone that you use to access the internet or apps such as Facebook and WhatsApp?



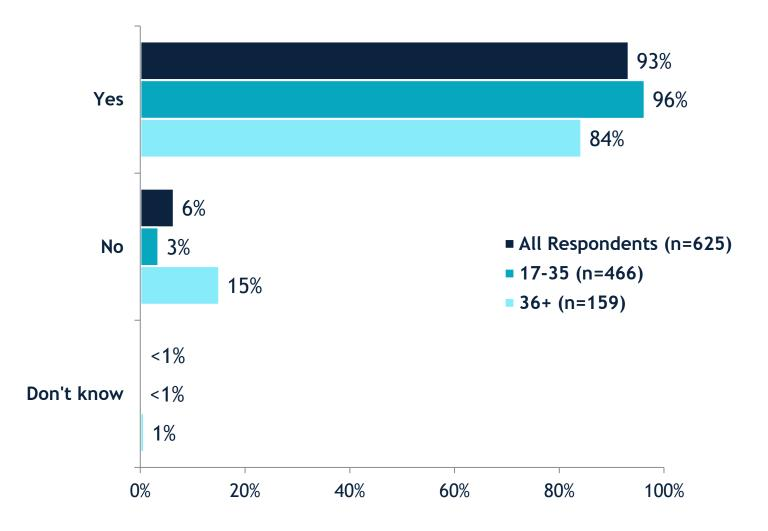
How often, if ever, do you use the internet or social media?

(Among those who have access to a smart phone, n=625)



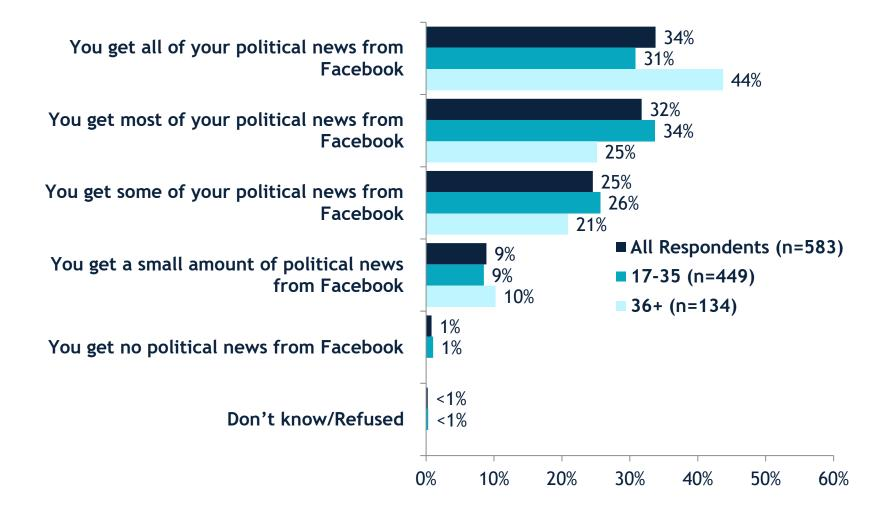
Do you use Facebook?

(Among those who have access to a smart phone)



How much do you rely on Facebook for your political news? Would you say that... ?

(Among those who use Facebook)



How much do you rely on Facebook for your political news? Would you say that... ?

(Among those who use Facebook)

