Public Opinion Poll: Pernik

February 2022

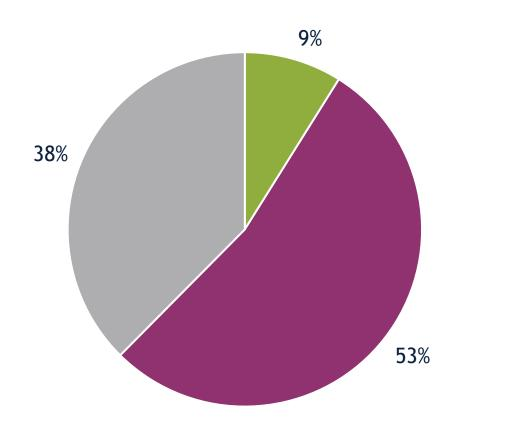


A PROJECT OF THE INTERNATIONAL REPUBLICAN INSTITUTE

Methodology

- The survey was conducted on behalf of the International Republican Institute's <u>Center for Insights in Survey</u> <u>Research</u> by research and consulting company <u>ESTAT Ltd.</u>
- Data was collected between February 17 February 27, 2022 through CAPI administered face-to-face interviews.
- The sample for Pernik consisted of n=200 adults, aged 18 and older. The findings for Pernik were significantly more pessimistic and critical than for the other 9 selected municipalities. Due to these differences, the dataset for Pernik was singled out for additional data checks. No substantial concerns were revealed, neither on the sample's composition nor on potential deviations from interview protocols.
- The sample in the municipality was structured in a way to fully represent the official distribution for 2020, provided by the National Statistical Institute, since no official data for 2021 was published at the time. Settlements and districts were the primary sampling units (PSU), each PSU within the municipality has been selected randomly but at the same time using probability proportional to size (PPS) sampling. PPS stratification by urban/rural was applied too and represented the distribution per municipality for 2020.
- After all sampling points within the municipality have been selected, a starting point within the sampling point (area) has been randomly selected. The selection of households was based on a random route method. In urban areas, every 3rd house was selected. In rural areas, every 5th house or block of flats and if a block of flats, every 5th apartment from only one entrance.
- The survey respondents in the study were selected within each household using the Kish grid method.
- The achieved sample was weighted for gender and type of settlement.
- The response rate was 60 percent.
- The margin of error for the sample for the municipality does not exceed ±6.9 points at 95 percent confidence level.
- · Charts and graphs may not add up to 100 percent due to rounding.

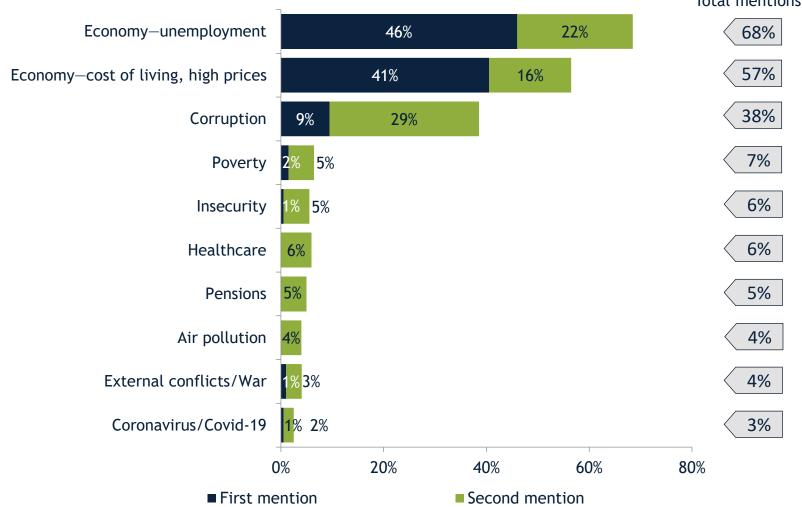
In general, would you say that your municipality is heading in the right direction or in the wrong direction?



- In the right direction
- In the wrong direction
- Don't know/Refused to answer

What is the most important problem facing your municipality today? And what is the second most important problem facing your municipality today?

(Up to two responses accepted; spontaneous response; top ten responses displayed)

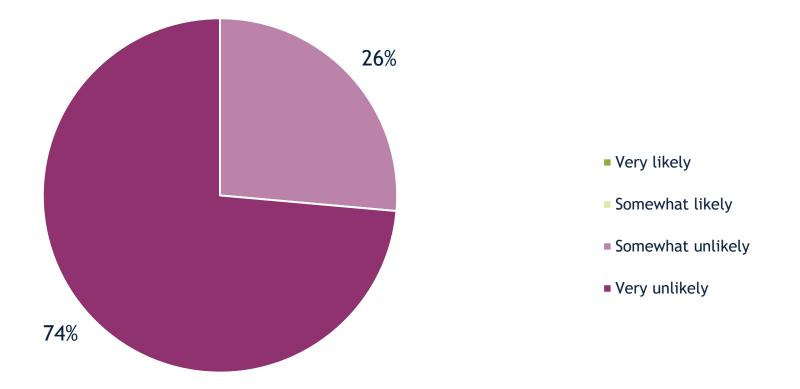


Total mentions:

How would you describe the current economic situation of your household?

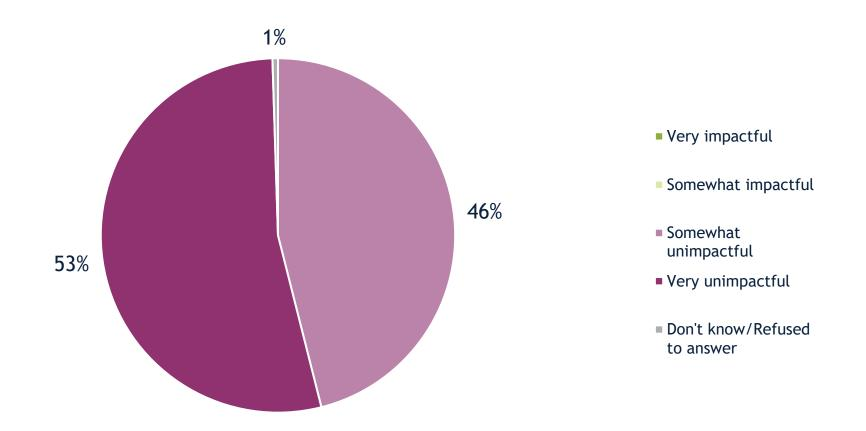
12% 17% Very good Somewhat good Somewhat bad Very bad 71%

How likely or unlikely are ordinary people able to influence decisions made in your municipality?

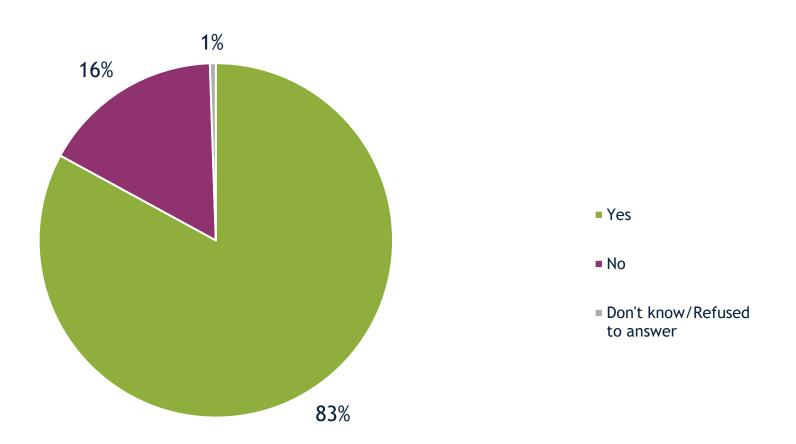


To what extent do civil society organizations (CSOs) impact municipal government policy in your municipality?

Pernik

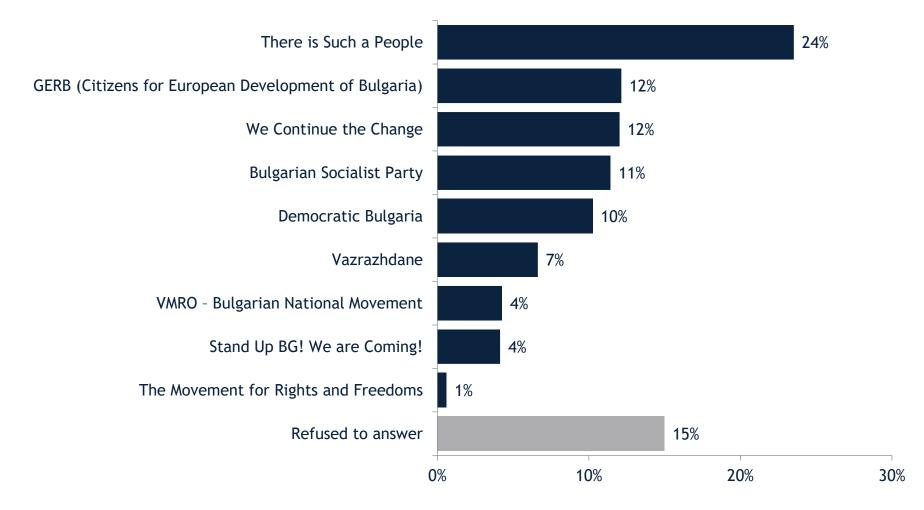


Did you vote in the November 14 parliamentary elections?



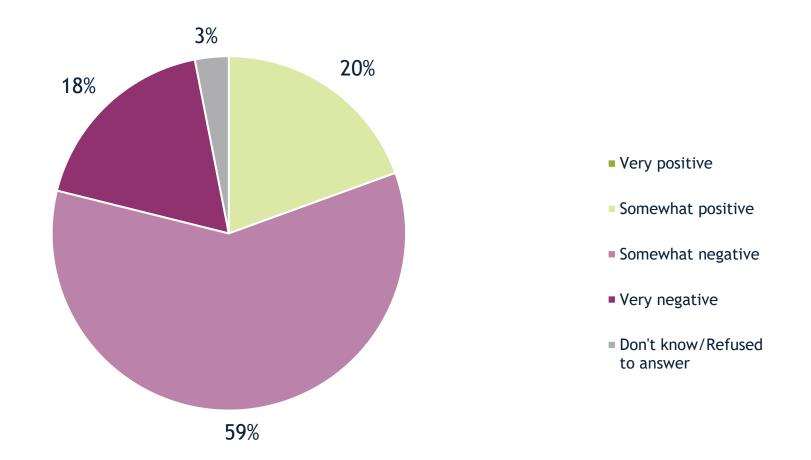
For which party, did you vote in the November 14 parliamentary elections?

(Among respondents from Pernik who voted in the November 14, 2021 parliamentary elections: n=166; spontaneous response)



How do you view the recent change in national government as a result of the November 14 parliamentary elections?

Pernil



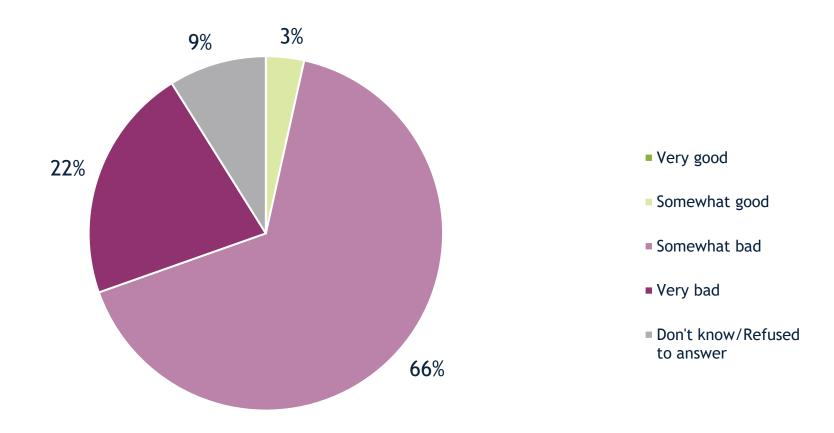
For the following issues, is the municipal government doing a very good, somewhat good, somewhat bad or very bad job?

Pernik

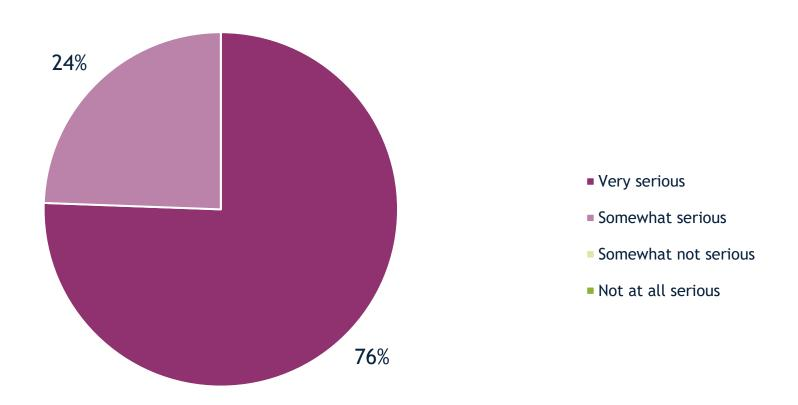
Providing education	<mark>2</mark> %	39%		39 %		19 %	1%
Fighting corruption	1% 9%			90%			<1%
Fighting crime	- < 1% 5%			94%			<1%
Engaging citizens in decision- making	- <1%	32%			67%		1%
Providing healthcare	10%	90%					
Maintaining infrastructure like roads and public buildings	6%			94%			
Attracting private investments	1%			99%			
Attracting EU funds	1%	99%					
Creating jobs	1%	99%					
	0%	20%	40%	60%	80%	1	100%
Very good		Somewhat bac	d ∎Ve	ery bad	Don't know/Refused	d to answer	

How would you rate the performance of the municipal government in communicating with the public about the projects they are working on?

Pernik



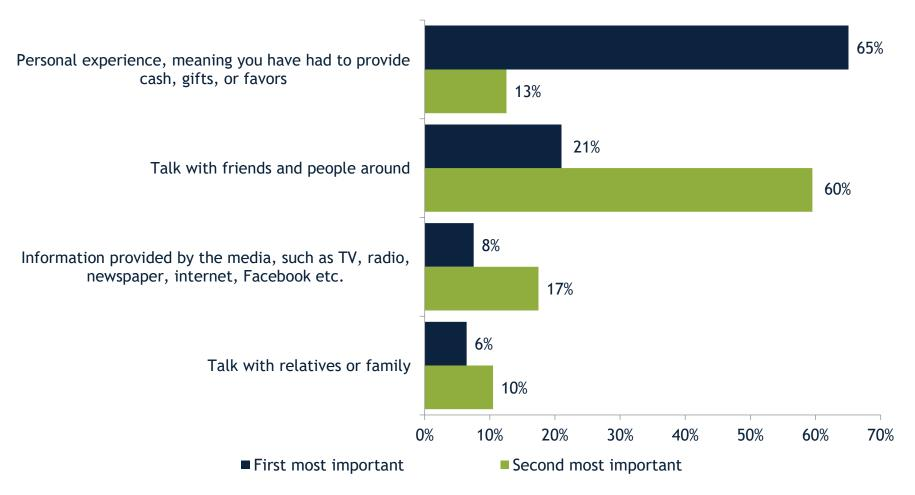
Do you believe that corruption in your municipality is a serious problem or not?



Prior to asking this question, the following introduction was read to the respondent "I will now ask you a series of questions about corruption. When I say corruption, I mean abusing public office for personal gain, like when a government official solicits bribes or awards a contract in exchange for political support or money."

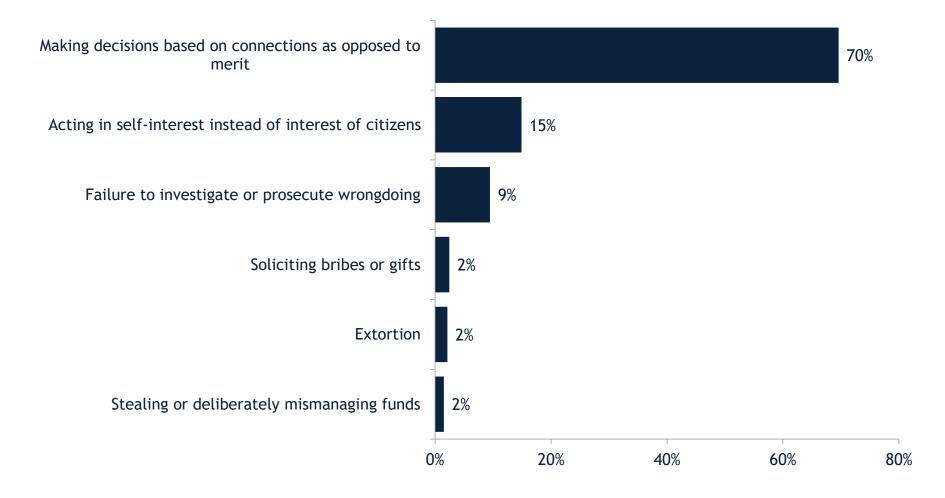
On which source do you base your assessment of the level of corruption?

(Up to two responses accepted)

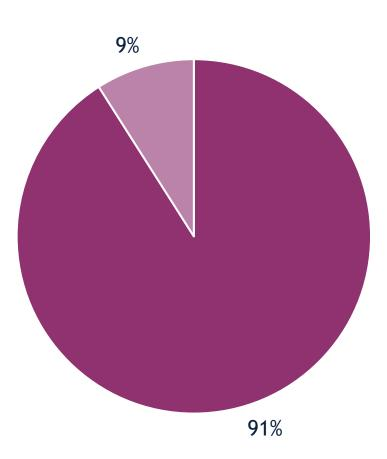


14

In your experience, what type of corruption is most common in our municipality?

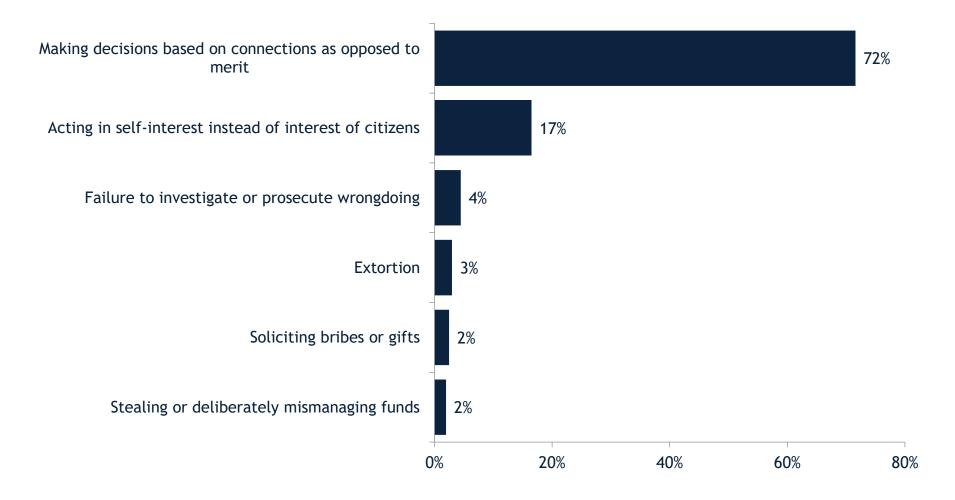


Do you believe that corruption in our country is a serious problem or not?

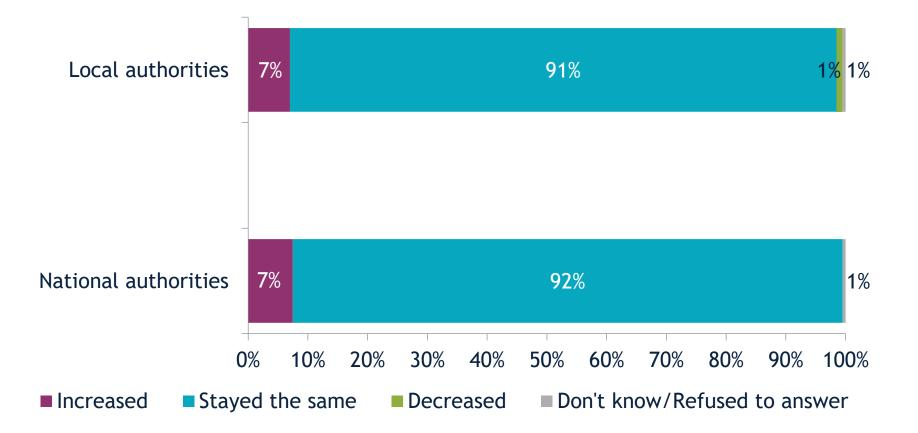


- Very serious
- Somewhat serious
- Somewhat not serious
- Not at all serious

In your experience, what type of corruption is most common in our country?

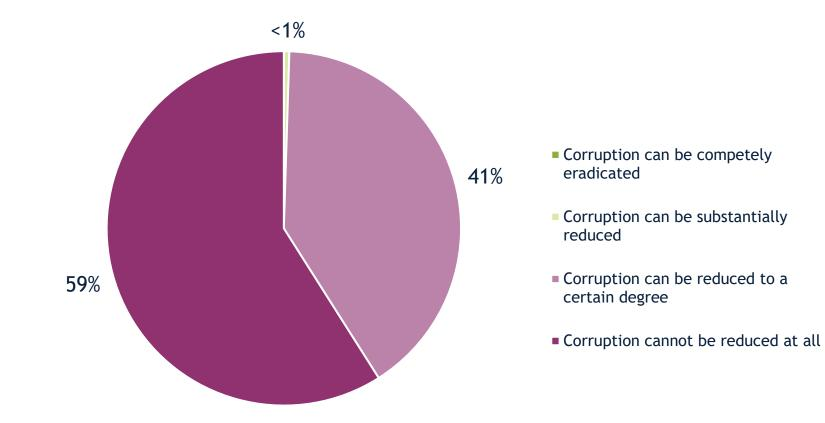


Over the past 12 months, has corruption among each of the following levels of government increased, decreased, or stayed the same?

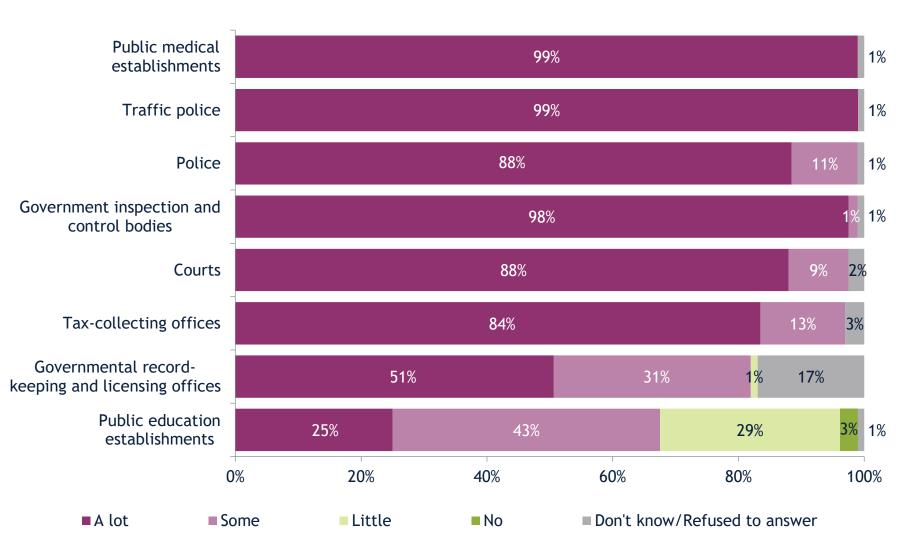


To what extent do you think corruption can be reduced in your municipality?

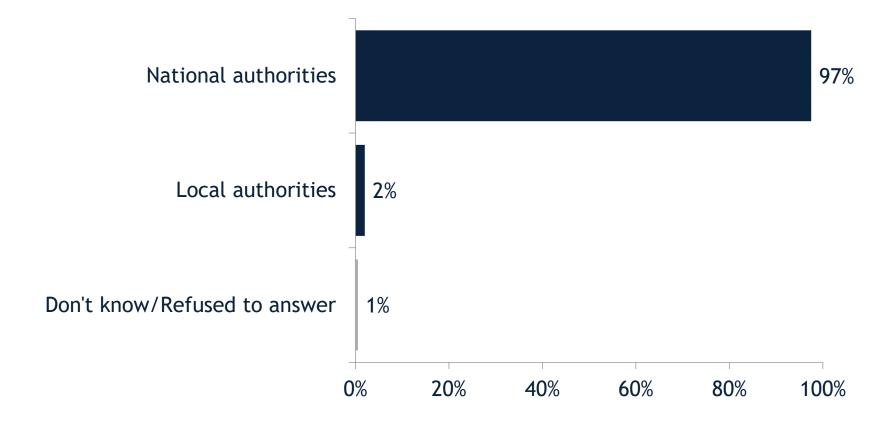
Pernik



Please tell me if there is a lot, some, little, or no corruption among each of the following providers of municipal government services.

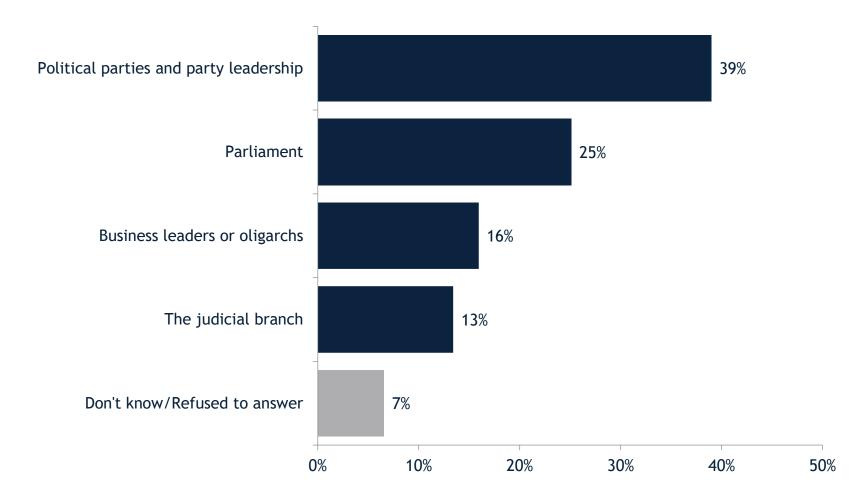


At which level of government is corruption most prevalent?



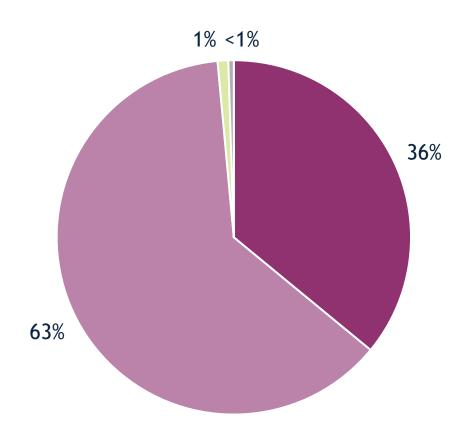
Who among national authorities is most corrupt?

(Among respondents who think that corruption is most prevalent among national authorities from Pernik: n=195; spontaneous response)



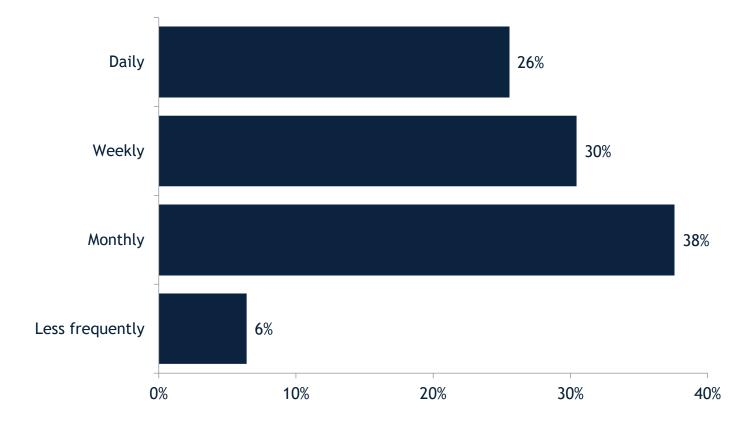
Pern

To what extent, if any, has corruption had a negative impact on you?



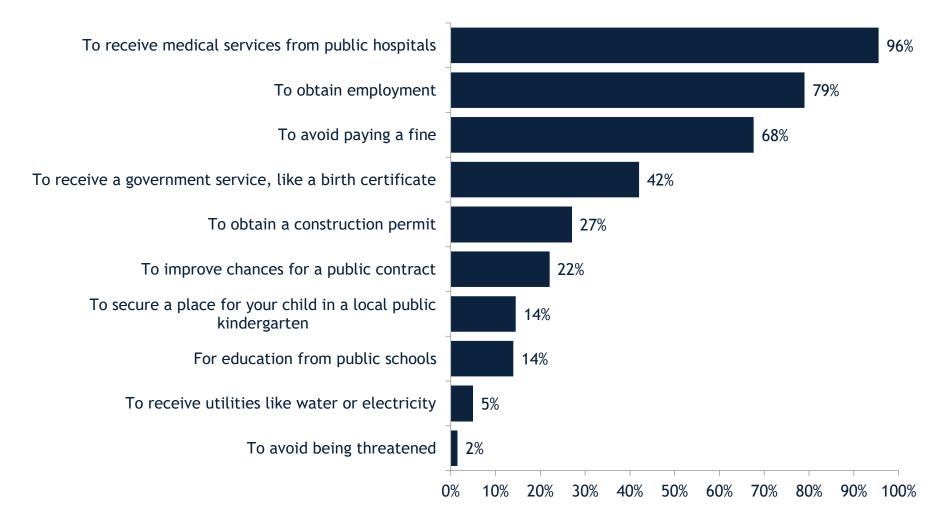
- It has had a lot of negative impact
- It has had some negative impact
- It has had little negative impact
- It has not had any negative impact
- Don't know/Refused to answer

In the past two years, how often, if at all, have you witnessed or experienced corruption?



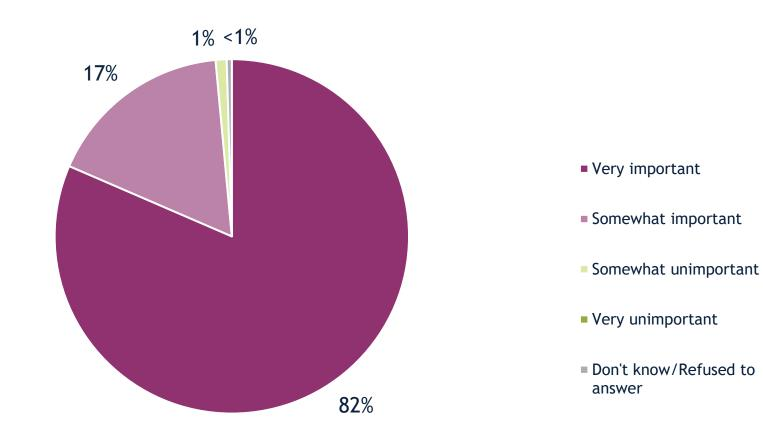
In which context did you witness or experience corruption. Did you experience or witness corruption....?

(Only "yes" responses displayed)

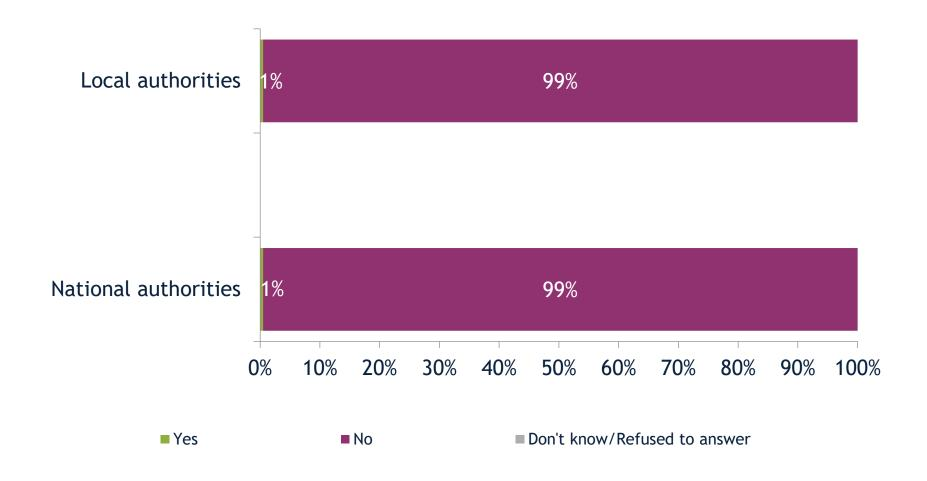


In your dealings with the municipal government, how important are personal contacts and relationships to get things done?

Pernik

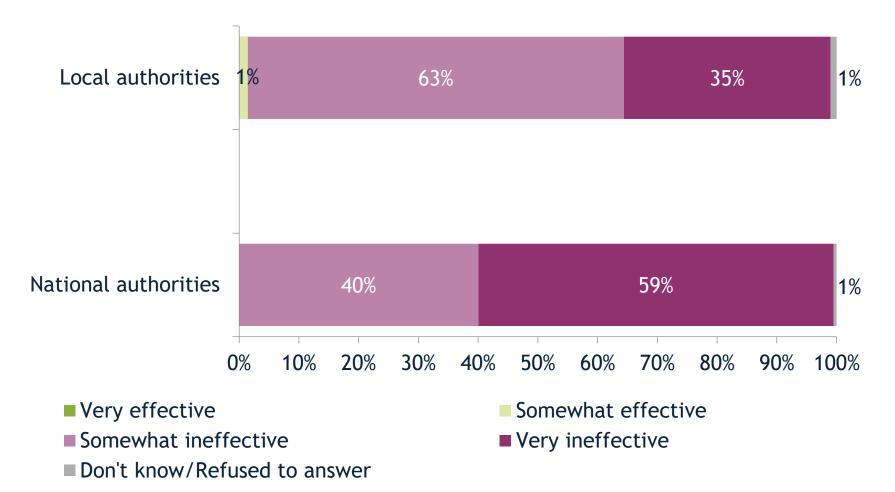


Are you aware of any anti-corruption initiatives by any of the following levels of government?



H

How effective or ineffective is each of the following levels of government in addressing corruption?



Based on your experience, please tell me if you strongly agree, somewhat agree, somewhat disagree or strongly disagree with each statement.

The president of Bulgaria has a sincere desire and will to combat 1% 15% 38% 43% corruption in our country The mayor has a sincere desire and will to combat corruption in your 4% 38% 9% 21% 28% municipality The prime minister of Bulgaria has a sincere desire and will to combat <1% 23% 31% 41% corruption in our country The judiciary of Bulgaria has a sincere desire and will to combat 17% 24% 47% 12% corruption in our country The municipal council has a sincere desire and will to combat corruption 2% 18% **59**% 21% in your municipality The parliament of Bulgaria has a sincere desire and will to combat 2% 68% 17% 12% corruption in our country 0% 20% 40% 60% 80% 100%

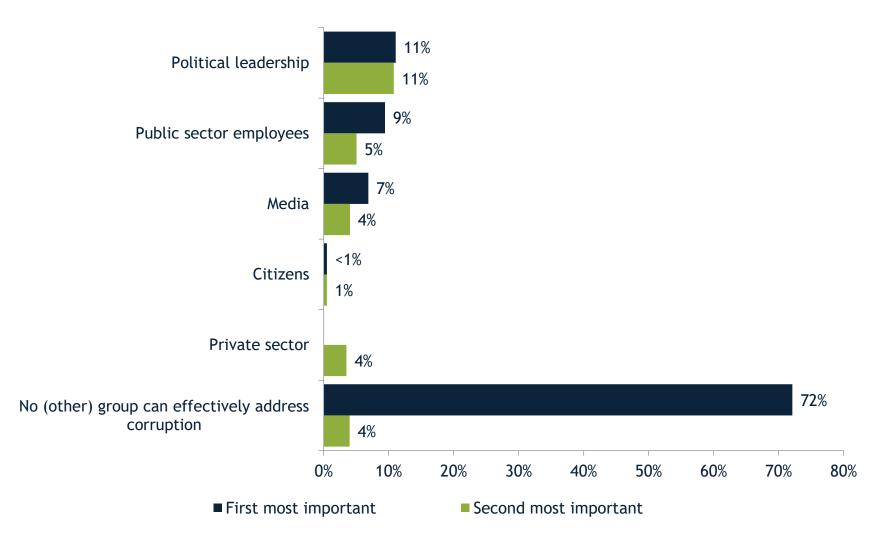
Strongly agree Somewhat agree Somewhat disagree

Strongly disagree

Don't know/Refused to answer

Which among the following groups is the most important and the second most important to effectively address corruption in your municipality?

(Up to two responses accepted)

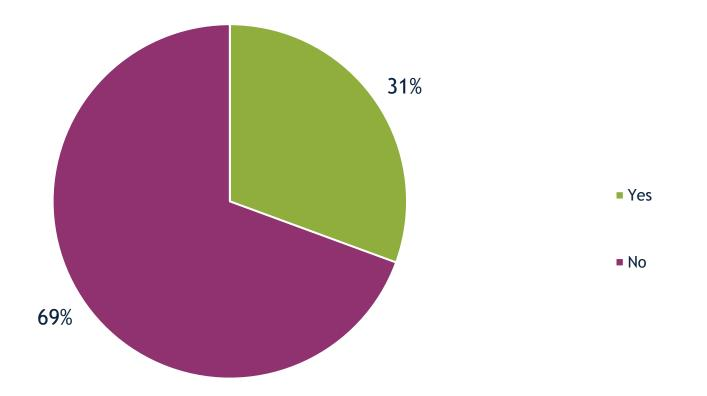


Pernik

To what degree, if at all, is it the responsibility of citizens to address corruption?

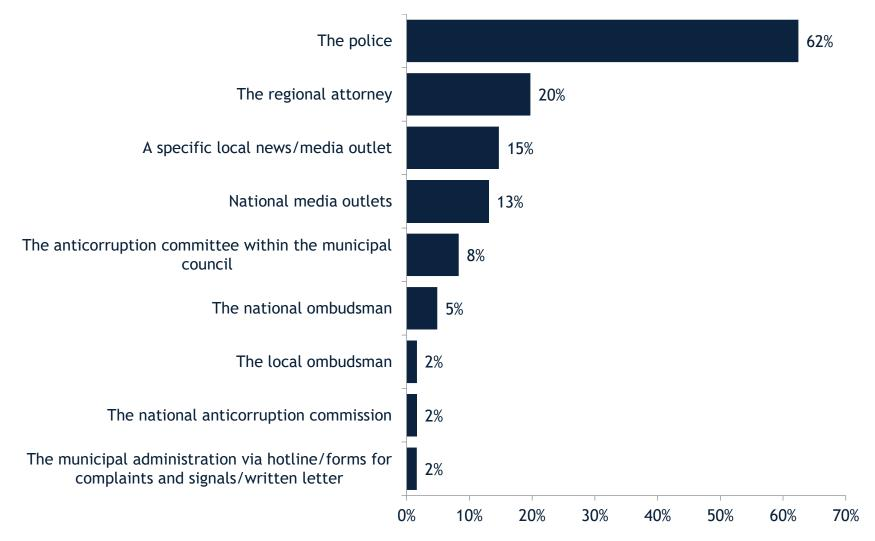
1% 2% To a very large degree To a somewhat large degree **49**% To a somewhat small degree **48**% • To a very small degree Don't know/Refused to answer

Do you know where to report a corrupt act of an official?



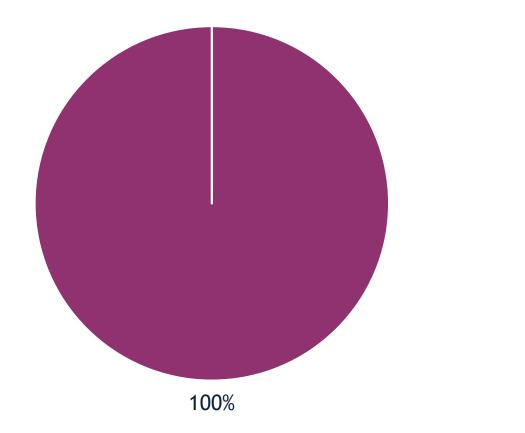
What channels would you contact to report a corrupt act or to file a complaint?

(Among respondents who know where to report a corrupt act from Pernik: n=61; spontaneous response; multiple responses accepted)



During the past 12 months, have you or anyone in your household reported a corrupt act by a public official?

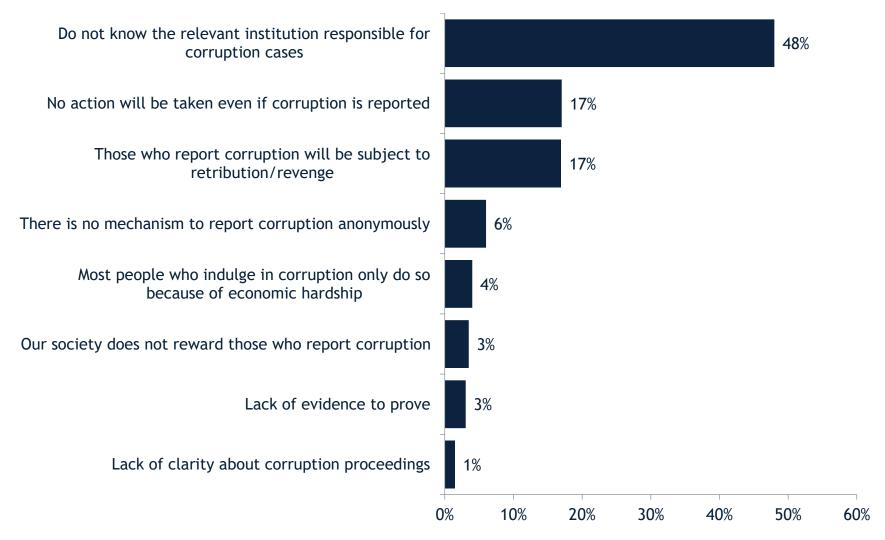
(Among respondents who know where to report a corrupt act from Pernik: n=61)



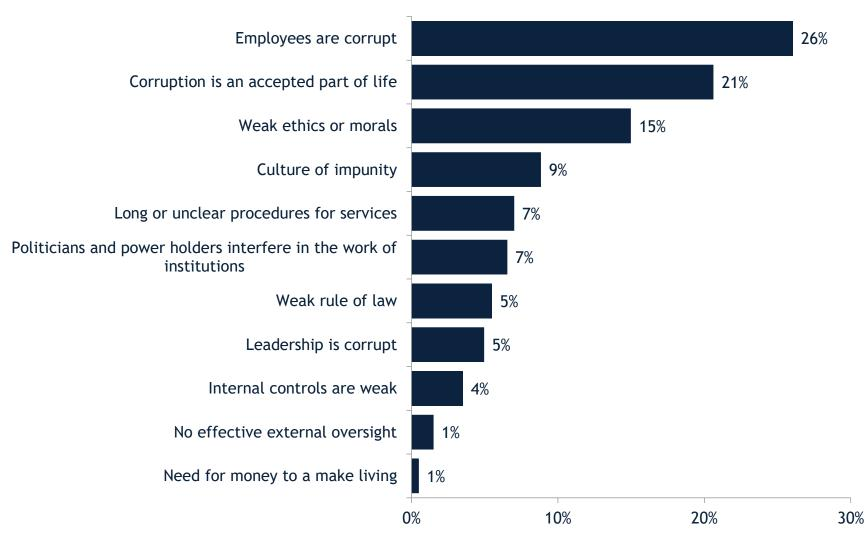
Yes No

Some people are unwilling to report corrupt actions because of various reasons. Please tell me which of the following you personally consider as the primary reason for not reporting corruption to the relevant authorities.

Pernik

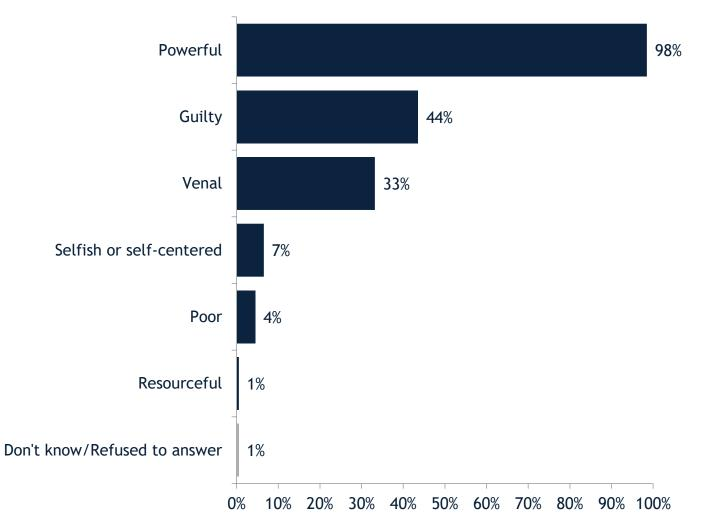


What do you think is the primary factor causing corruption in public institutions?

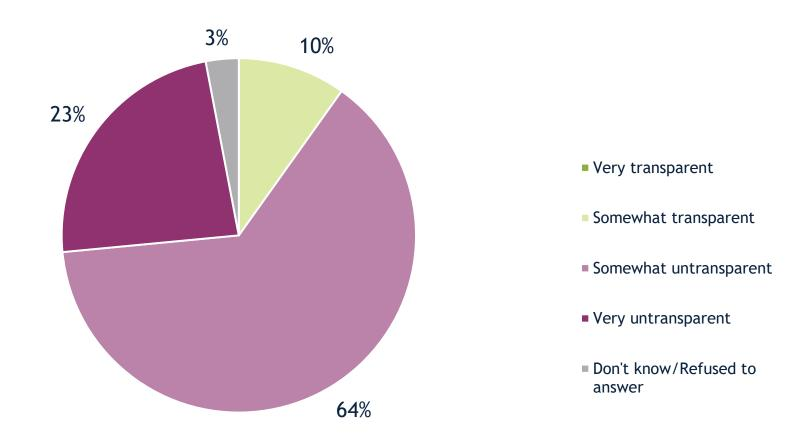


Which of the terms I will show you best reflects how a corrupt person is perceived in our society?

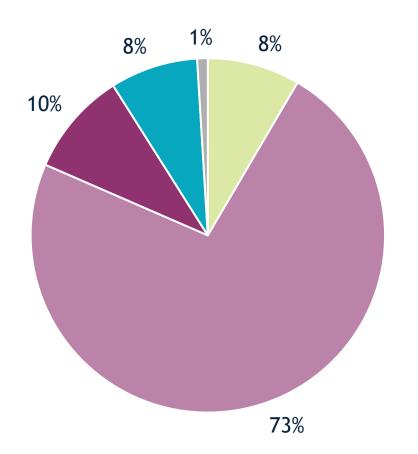
(Multiple responses accepted)



How transparent or untransparent is the work of the mayor and the municipal administration?

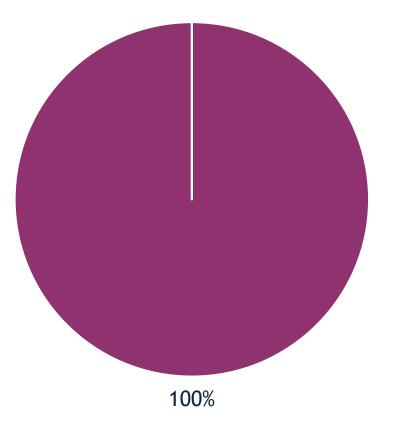


Do you find the information you need from the municipal administration easily or not?



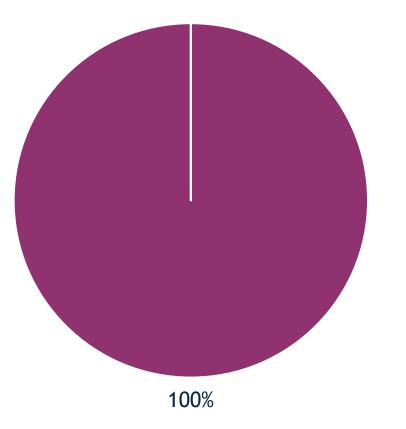
- Very easily
- Somewhat easily
- Somewhat difficultly
- Very difficultly
- I don't need information from the municipal administration
- Don't know/Refused to answer

Are you aware of when municipal government public consultation meetings take place?



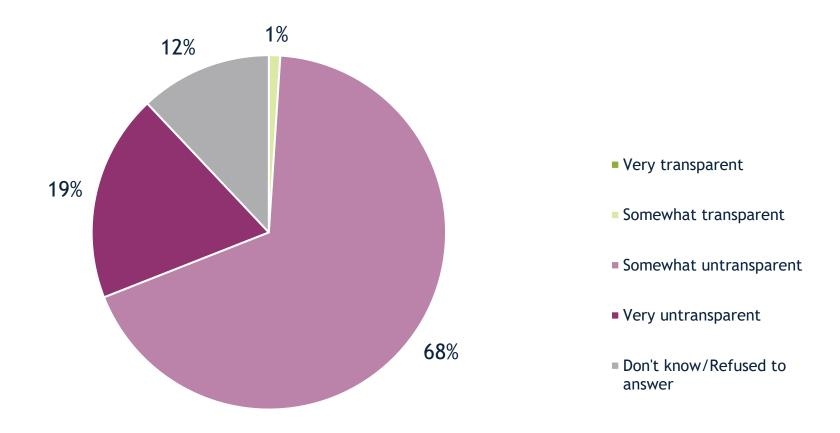
Yes

Have you ever attended a municipal government public consultation meeting?



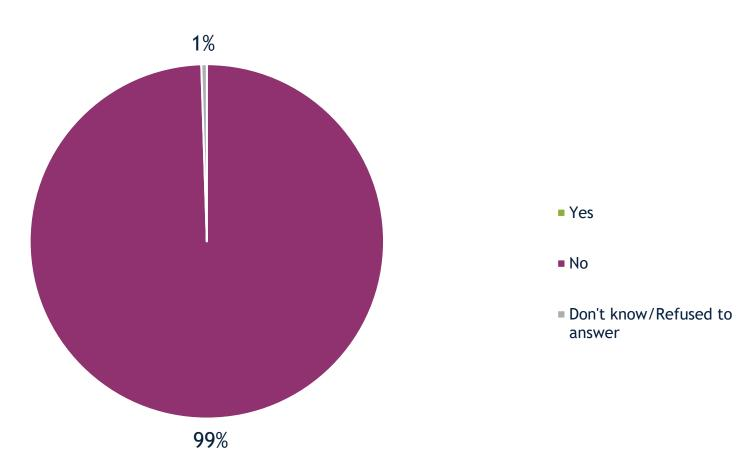
Yes

How transparent or untransparent is the work of the municipal council?

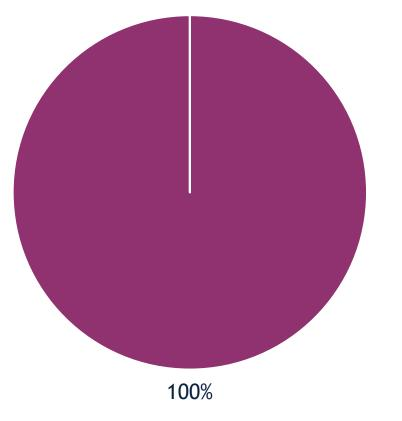




Are you aware of when municipal council meetings take place?

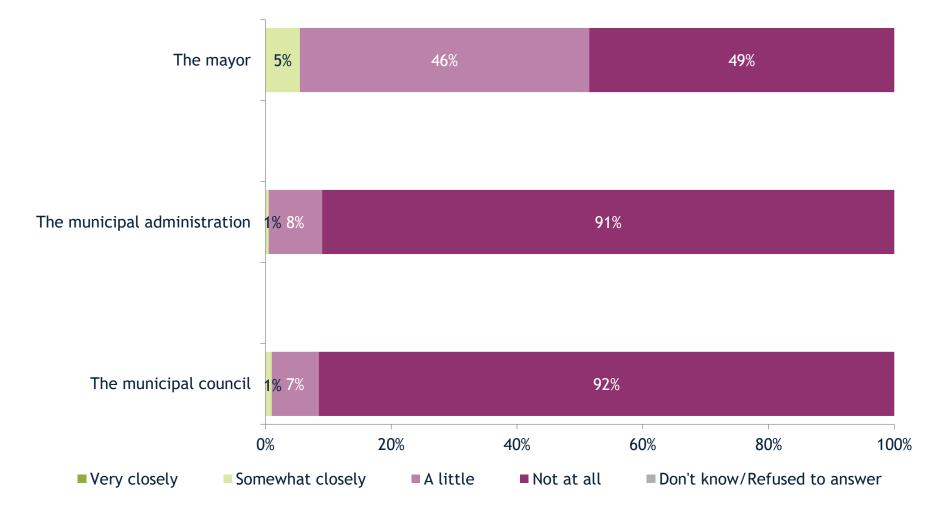


Have you attended any municipal council meetings?

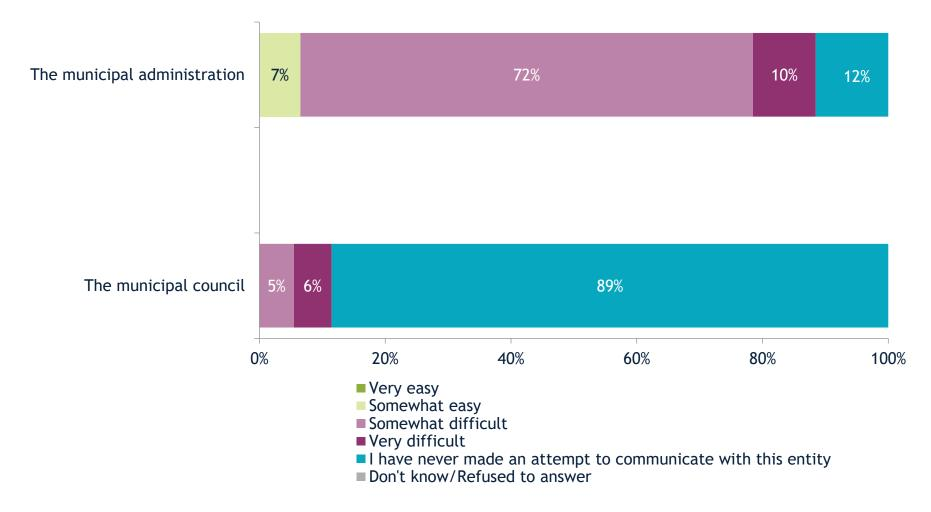


Yes

How closely do you follow the decisions and actions taken by each of the following institutions?

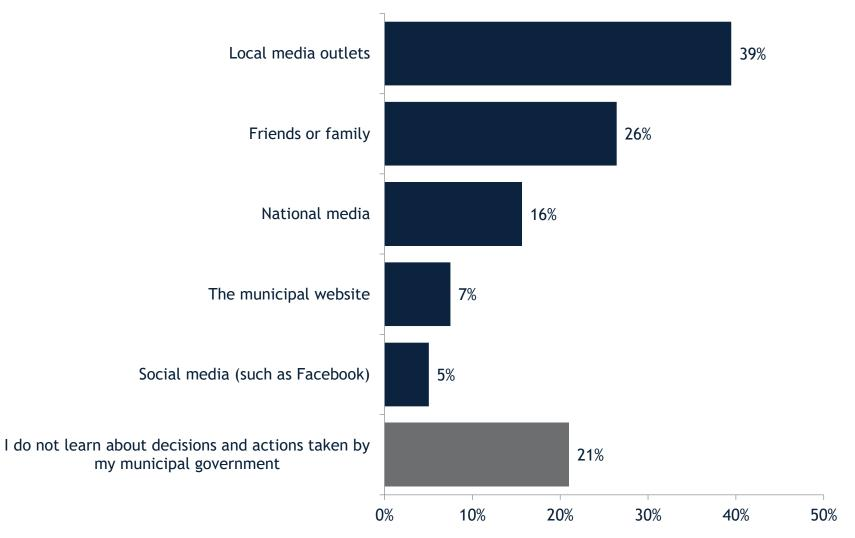


Is it easy or difficult to communicate with the following entities in your municipality?

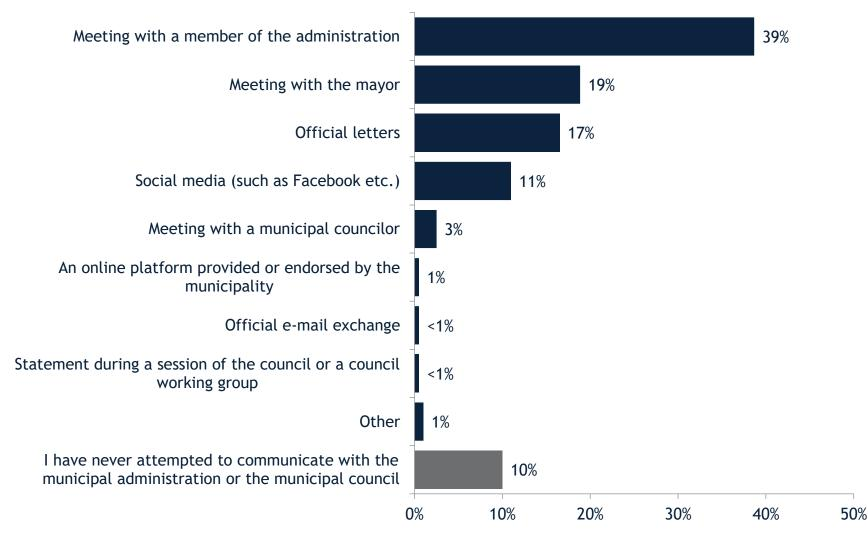


What are the primary sources you use to learn about the decisions and actions taken by the municipal administration and the council?

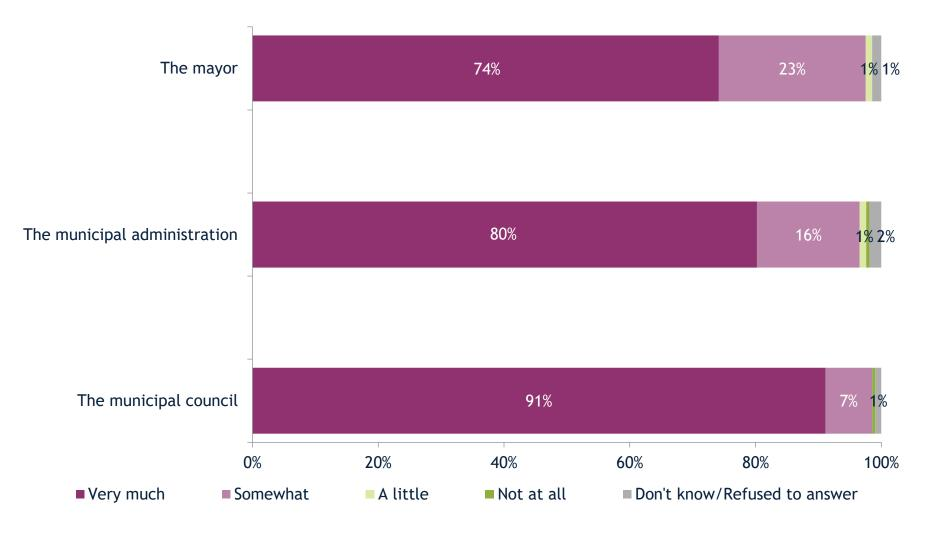
(Spontaneous response; multiple responses accepted)



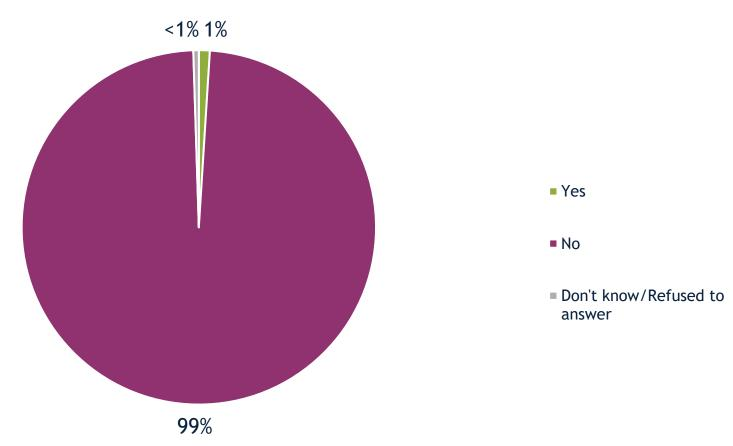
Which of the following is your preferred channel of communication with the municipal administration and the council?



To what extent are each of your municipal government entities influenced by wealthy people?



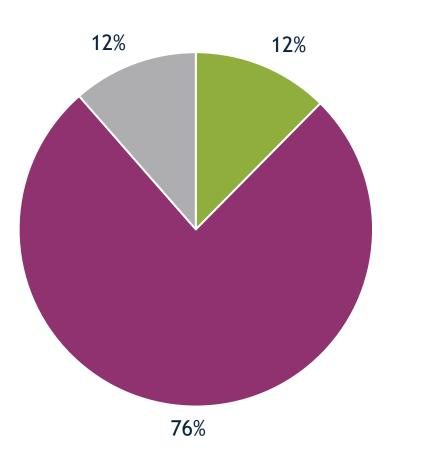
Are you aware of any local NGOs, which means a local group that forms around a common goal and is not associated with the government, that work for more transparency in the municipal administration and the council?



Do you think municipal transparency has improved or worsened, or stayed the same over the last 10 years?

4% 7% 3% Improved Stayed the same Worsened Don't know/Refused to answer 86%

Do you see political will for improvement of municipal transparency?

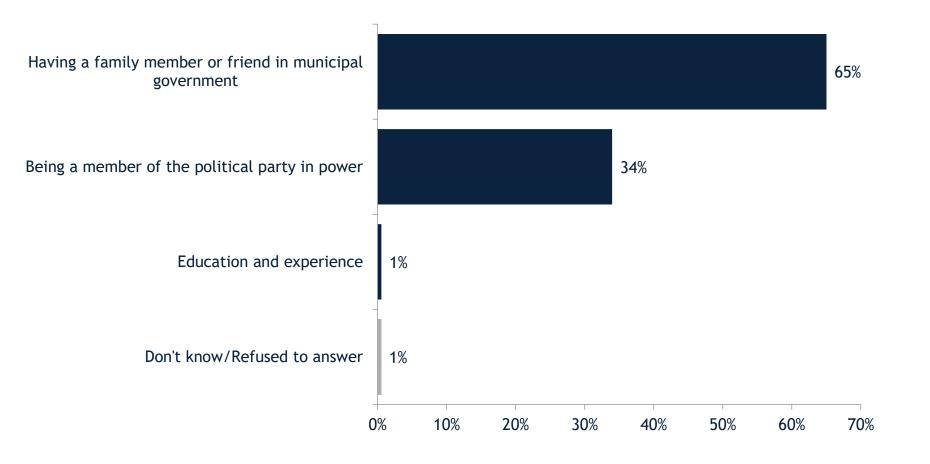




Don't know/Refused to answer



Which of the following do you think is the most important factor for getting a job in the municipal administration?

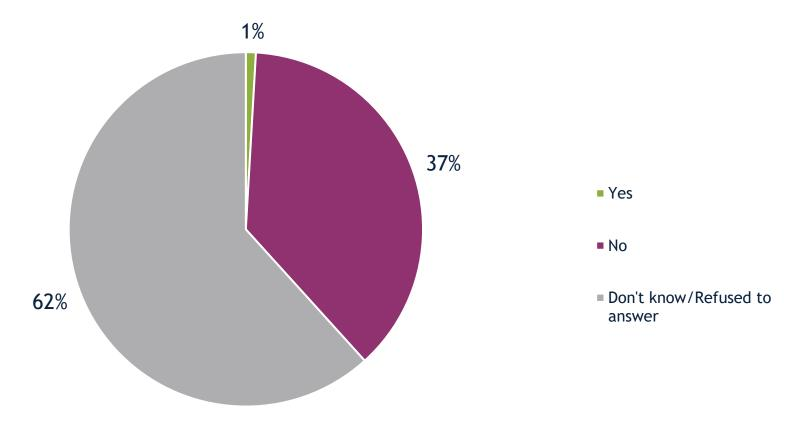


Are you satisfied with the level of digital services offered by your municipality?

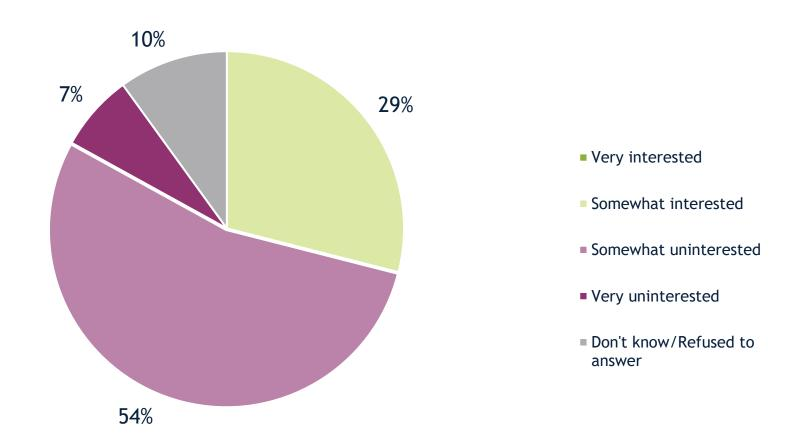
4% **4**% Yes **41**% No No 51% I have no need for digital services Don't know/Refused to answer

Do you think efforts are made to improve the digital services offered by your municipality?

(Among all respondents except for those who stated they have no need for digital services from Pernik: n=118)



How interested or uninterested are you in political news and information about your municipality?



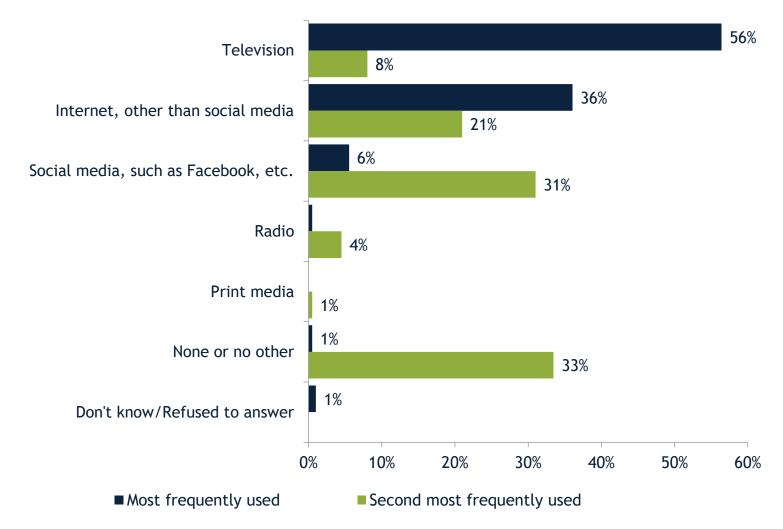
Are the media in your municipality free to independently cover any issue or not?

3% 28% Very free Somewhat free Somewhat not free 51% Very not free Don't know/Refused to **18**% answer

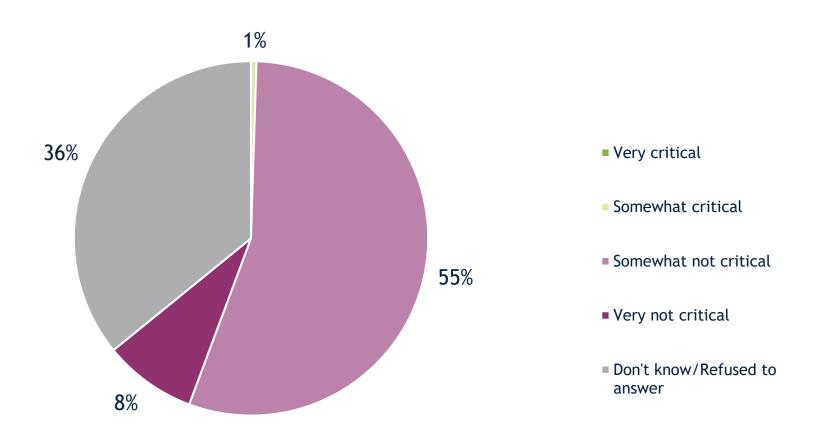
Which media platform do you use most frequently and second most frequently to gain political news and information about your municipality?

Pernik

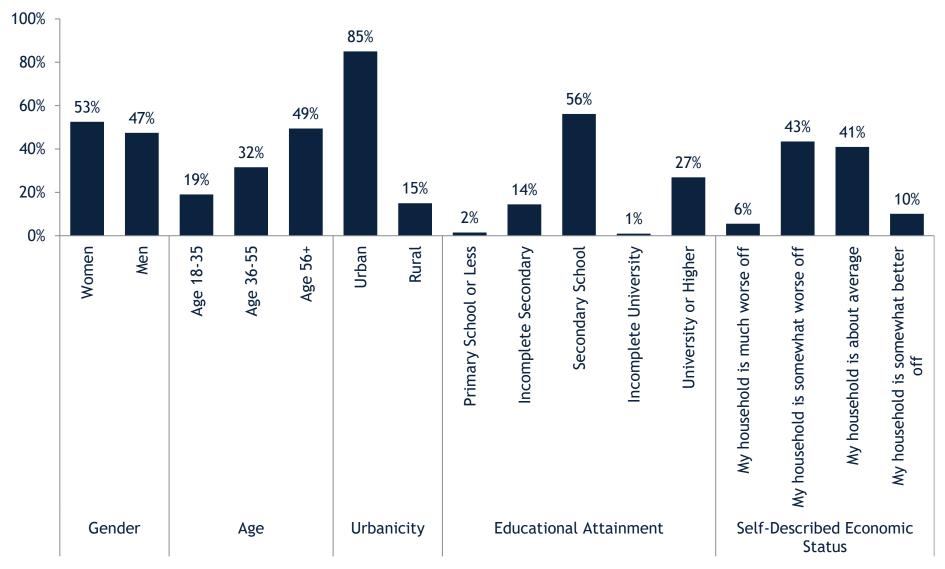
(Up to two responses accepted)



Do you perceive local and regional media as critical or not critical of the municipal administration and the council?



Demographics



Center for Insights in Survey Research 202.408.9450 | info@IRI.org

www.IRI.org | @IRI_Polls





A PROJECT OF THE INTERNATIONAL REPUBLICAN INSTITUTE